

PEER REVIEWED OPEN ACCESS INTERNATIONAL JOURNAL

www.ijiemr.org

### COPY RIGHT



be obtained for all other uses, in any current or future media, including reprinting/republishing this material for advertising or promotional purposes, creating new collective works, for resale or redistribution to servers or lists, or reuse of any copyrighted component of this work in other works. No Reprint should be done to this paper, all copy right is authenticated to Paper Authors

2024 IJIEMR. Personal use of this material is permitted. Permission from IJIEMR must

IJIEMR Transactions, online available on 10th Apr 2024. Link

:http://www.ijiemr.org/downloads.php?vol=Volume-13&issue=Issue 04

### 10.48047/IJIEMR/V13/ISSUE 04/07

Title GROW LIGHT FARMING USING IOT

Volume 13, ISSUE 04, Pages: 54-62

Paper Authors Mr. Rajesh Tanna | Ms. Mahanthi Rama Sivani | Mr. Chittem Dileep |

Mr. Chittiboina Mohan Krishna | Mr. Mudlapudi Ashok Kumar | Ms. Mantri Navya Sree





USE THIS BARCODE TO ACCESS YOUR ONLINE PAPER

To Secure Your Paper As Per UGC Guidelines We Are Providing A Electronic Bar Code



PEER REVIEWED OPEN ACCESS INTERNATIONAL JOURNAL

www.ijiemr.org

### **GROW LIGHT FARMING USING IOT**

Mr. Rajesh Tanna<sup>1</sup> | Ms. Mahanthi Rama Sivani<sup>2</sup> | Mr. Chittem Dileep<sup>3</sup> | Mr. Chittiboina Mohan Krishna<sup>4</sup> | Mr. Mudlapudi Ashok Kumar<sup>5</sup> | Ms. Mantri Navya Sree<sup>6</sup>

\*<sup>1</sup>Dept. Of Electrical and Electronics Engineering, Vignan's Institute of Information Technology, Visakhapatnam, India ramasivanimahanthi111@gmail.com<sup>1</sup>

**ABSTRACT:** This article introduces Grow Light Farming using IoT, an innovative technology designed to help farmers and individuals to cultivate plants/crops using artificial lights with IoT based technology irrespective of seasonal variations. The "Grow Light Farming" project introduces a pioneering approach to indoor crop cultivation by integrating IoT technology with specialized grow lights. This initiative aims to overcome the limitations of traditional agriculture, enabling farmers to cultivate crops irrespective of seasonal variations and environmental constraints. In this paper, we present an IoT-based smart grow light farming system designed to optimize indoor plant growth through precise control of environmental conditions. The system utilizes LED grow lights for artificial illumination and incorporates three distinct modes of lighting control, which are accessible and configurable via a mobile application powered by the Blynk IoT cloud platform. Temperature and moisture levels are continuously monitored using DHT11 sensors and moisture sensors, respectively. Additionally, a motor pump is employed to maintain optimal moisture levels by automatically watering the plants when necessary. The system consists of various components including ESP8266 module, diodes, relays, MOSFETs, voltage regulators, motor pump, and LEDs. The integration of these components enables efficient plant care and growth management in indoor farming environments. The paper outlines the system architecture, implementation details, experimental setup, and results obtained from real-world testing. Furthermore, potential applications and future research directions are discussed.

**KEYWORDS:** IoT, grow light farming, environmental monitoring, mobile app control, Blynk, ESP8266, DHT11 sensor, moisture sensor

**INTRODUCTION**: The introduction to the "Grow Light Farming" project sets the stage for understanding the significance and context of the endeavor, encompassing key challenges in traditional agriculture, the emergence of indoor farming techniques, and the potential of IoT technology to revolutionize crop cultivation practices. Agriculture faces numerous challenges, including seasonal variations, limited arable land, and environmental constraints, which significantly impact crop yields and food security worldwide (Ref. 11). To mitigate these challenges, indoor farming techniques have gained prominence, offering solutions such as grow lights to supplement or replace natural sunlight and enable year-round cultivation (Ref. 1). However, traditional indoor farming methods encounter limitations related to resource utilization, environmental control, and yield optimization, necessitating innovative



PEER REVIEWED OPEN ACCESS INTERNATIONAL JOURNAL

www.ijiemr.org

approaches for improvement (Ref. 11). In response to these challenges, the "Grow Light Farming" project leverages IoT technology to create an intelligent and sustainable farming system aimed at revolutionizing indoor crop cultivation (Ref. 6). By integrating smart sensors and automation, the initiative enables real-time monitoring and remote management of key environmental parameters such as light intensity, humidity, and soil moisture, temperature, providing a precise and adaptable growing environment for crops (Ref. 11). This approach is supported by a robust body of literature exploring the role of LED lighting in urban agriculture (Ref. 11), the design considerations for LED-based plant growth chambers (Ref. 12), and the application of IoT technology in smart agriculture (Refs. 13, 14). The implementation of the "Grow Light Farming" system involves careful consideration of hardware and software components, including the selection of IoTenabled grow lights, smart sensors, and a centralized IoT hub for data processing and control (Ref. 16). Through a multi-faceted approach, the project aims to optimize resource utilization, enhance crop yields, and ensure consistent quality, thus addressing the challenges of traditional agriculture and setting the stage for a more resilient and efficient approach to meeting global food demands (Ref. 20). This introduction provides a comprehensive overview of the motivation, objectives, and significance of the "Grow Light Farming" project, positioning it within the broader context of agricultural innovation and sustainability.

**PROBLEM DEFINITION:** The "Grow Light Farming" project addresses several key challenges faced by traditional agriculture, particularly in the context of indoor crop cultivation. Conventional farming methods often struggle to maintain consistent crop yields due

to seasonal variations, limited access to arable land. and environmental constraints. Additionally, the reliance on natural sunlight limits the ability to cultivate crops year-round, leading to fluctuations in supply and demand. Indoor farming techniques, such as the use of grow lights, have emerged as a solution to these challenges; however, they still encounter issues related to resource utilization, environmental control, and yield optimization. Furthermore, the lack of real-time monitoring and management tools hinders the ability of farmers to respond effectively to changing conditions and optimize their cultivation practices. The "Grow Light Farming" project aims to tackle these problems by leveraging IoT technology to create an intelligent and sustainable farming system. By integrating smart sensors and automation, the project seeks to provide farmers with real-time insights into key environmental parameters such as light intensity, temperature, humidity, and soil moisture. This data-driven approach enables precise control over the growing environment, ensuring that crops receive optimal conditions for growth throughout their lifecycle.

**IMPLEMENTATION:** The implementation of the "Grow Light Farming" project involves the integration of IoT technology, smart sensors, and automation systems within indoor farming facilities. Firstly, IoT-enabled grow lights are strategically installed to provide the necessary light spectrum for plant growth, supplementing or even replacing natural sunlight. These grow lights are equipped with sensors to monitor light intensity and spectrum, ensuring that crops receive the optimal lighting conditions for photosynthesis and growth. Additionally, smart sensors are deployed throughout the growing environment to monitor key parameters such as temperature, humidity, and soil moisture. These sensors continuously collect data and transmit it



PEER REVIEWED OPEN ACCESS INTERNATIONAL JOURNAL

www.ijiemr.org

to a central IoT hub, which serves as the brain of the system. The IoT hub utilizes algorithms to analyze the incoming data and make real-time adjustments to the environmental conditions based on predefined parameters and crop requirements. Farmers can remotely access the IoT hub through a user-friendly interface using a Blink app, allowing them to monitor the status of their crops in real-time and make informed decisions about cultivation practices. This implementation not only ensures consistent crop yields but also enhances sustainability by reducing water consumption, minimizing energy usage, and mitigating environmental impacts associated with traditional agriculture.

**DESIGN AND DEVELOPMENT:** The design of grow light farming project allows us to cultivate a plant that is capable to grow under artificial lighting using real-time monitoring through IoT. The moisture level of soil and temperature level of the room can be monitored through the mobile using Blink app. The code is dumped into the Node MCU for adjusting the light intensities which are required for the different stages of the plant growth like seedling, growing and flowering/fruiting stages. The components involved in this grow light farming include ESP8266, voltage regulators, transformer, moisture sensor, temperature sensor, capacitors, resistors, relay module, RGB LED, MOSFET driver, water pump, batteries(5v).

**PROCEDURE FOLLOWED**: At the core of our "Grow Light Farming" project lies the Node MCU, which functions as the primary control unit. This critical component processes inputs from various sensors and governs the operation of output devices accordingly. Embedded within the Node MCU is a sophisticated code specifically designed to modulate light intensities based on the developmental stage of the plant, ensuring optimal growth conditions. The integration of the Blynk mobile application enhances the system's functionality by enabling users to monitor soil moisture and temperature levels in real-time from remote locations, thus providing comprehensive oversight throughout the plant growth cycle. To accommodate the electrical needs of this system, a transformer is employed to reduce the standard supply voltage from 220V to a more manageable 12V. This stepped-down voltage powers the LEDs and operates the relays, sensors, and additional circuit components, which require a lower voltage of 5V. The necessary 5V supply is obtained through a voltage regulator, ensuring the stable operation of these components. Both the 12V and 5V supplies are converted from AC to DC using a diode bridge rectifier, a critical step for the functioning of the electronic circuitry. Following rectification, a capacitor filters out any remaining ripples in the DC voltage, thereby providing a smooth and stable power supply essential for the seamless operation of the circuit's components. The system's relay module plays a pivotal role in water management, activating a water pump in response to data from the moisture sensor. Should the soil's moisture level fall below a threshold value of 10, the relay triggers the pump, ensuring the plants are adequately watered. Additionally, a MOSFET driver is utilized to adjust the LED light intensities, a process that involves altering voltage levels to change the current draw and, consequently, the light output. This is based on the principle that light intensity is directly proportional to the current flowing through the LEDs. This system not only facilitates meticulous environmental control and monitoring but also offers a userfriendly interface through the Blynk app,



PEER REVIEWED OPEN ACCESS INTERNATIONAL JOURNAL

www.ijiemr.org

catering to the nuanced needs of modern agriculture.

#### **BLOCK DIAGRAM:**

**Node MCU** (**ESP8266**): This microcontroller board is chosen for its capability to connect to Wi-Fi networks, making it ideal for IoT applications. Its processing power enables it to gather data from sensors, process it, and control actuators based on predefined logic. Additionally, it hosts the firmware necessary to communicate with the Blynk server, facilitating remote access and control via the internet.

**Internet Connection:** The Node MCU (ESP8266) connects to the internet, enabling communication with the Blynk server and allowing users to monitor and control the grow light farming system from anywhere with internet access.

**Blynk IoT Mobile Application:** Blynk provides a user-friendly interface for controlling and monitoring the system. Through the mobile application, users can view real-time sensor data (such as temperature, humidity, and soil moisture levels), and remotely control the actuators (motor pump and grow lights) with just a few taps on their smartphones.

#### Sensors:

**DHT11** This Sensor: sensor measures humidity temperature and levels in the environment where plants grown. are Monitoring these parameters is crucial for maintaining optimal growing conditions and preventing issues such as heat stress or fungal growth.

**Moisture Sensor:** Soil moisture levels directly impact plant health and growth. By measuring soil moisture, the system can automate irrigation to ensure plants receive the appropriate amount of water, preventing both under and overwatering.

#### Actuators:

Motor Relay and Motor Pump: The motor relay, controlled by the Node MCU (ESP8266), activates or deactivates the motor pump based on soil moisture readings from the moisture sensor. This automated irrigation system ensures that plants receive water precisely when needed, promoting healthy growth and conserving water resources.

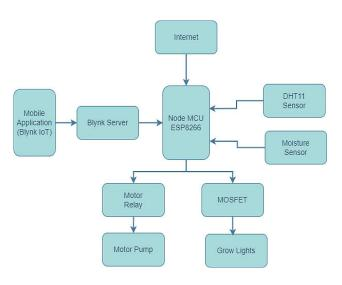


Fig.1: Block Diagram of IoT based Grow Light Farming

MOSFETs and Grow Lights: The Node MCU (ESP8266) also controls MOSFETs to regulate power to the grow lights. By adjusting the intensity and duration of light exposure, the system can simulate natural daylight conditions, promoting photosynthesis and enhancing plant growth, especially in indoor or low-light environments. In summary, this comprehensive setup integrates advanced IoT technology with smart sensors and actuators to create an efficient and remotely accessible grow light farming By continuously monitoring and system. parameters, environmental adjusting it maximizes plant productivity and minimizes resource waste.



PEER REVIEWED OPEN ACCESS INTERNATIONAL JOURNAL

**FLOWCHART:** The outlined process encapsulates the operational sequence of an IoTbased grow light farming system, designed to optimize plant growth conditions through remote monitoring and automated control. The initial step involves establishing a connection to the Blynk cloud service, a pivotal aspect enabling remote access to the system for monitoring and control purposes. Once connected, the system checks and displays the WiFi mode, ensuring seamless communication with the network, which is essential for data transmission and remote accessibility. Subsequently, the process branches into three distinct paths, each catering to specific functionalities crucial for indoor plant cultivation. The first path focuses on temperature monitoring, which entails gathering data from the DHT11 sensor, a sensor capable of measuring both temperature and humidity levels. This data is then displayed, offering real-time insights into the environmental conditions essential for plant growth. The second path revolves around LED control, a critical aspect in indoor farming setups where supplemental lighting is often required.

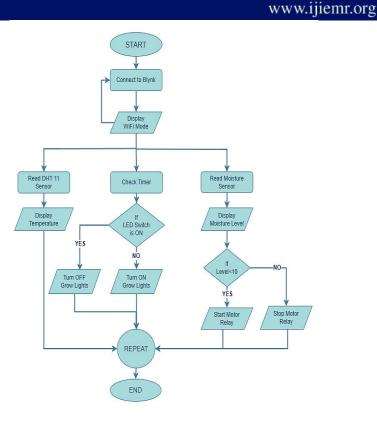


Fig.2: Flowchart of IoT based Grow Light Farming

Here, the system checks a timer to determine whether it's time to toggle the LED switch, indicating the activation or deactivation of the grow lights. This functionality allows users to customize lighting schedules based on plant requirements, enhancing energy efficiency and promoting optimal growth conditions. The third path addresses moisture sensing and irrigation control, essential for maintaining soil moisture levels conducive to plant health. By reading data from the moisture sensor, the system monitors soil moisture content in real-time, displaying the information for user monitoring. If the moisture level falls below a predefined threshold, indicating dry soil conditions, the system activates the motor relay to initiate irrigation, ensuring plants receive adequate water.

**RESULTS AND DISCUSSIONS:** Expanding upon the initial outcomes and discussions of the "Grow Light Farming" project, further insights



PEER REVIEWED OPEN ACCESS INTERNATIONAL JOURNAL

www.ijiemr.org

reveal the depth of its impact on indoor agriculture through IoT innovation. The integration of the Node MCU microcontroller as the central processing unit facilitated a sophisticated level of automation in controlling environmental parameters critical to plant growth, such as light, temperature, and moisture. This automation, driven by real-time data acquisition and analysis, enabled precise adjustments to growing conditions, thus promoting optimal plant development. The project underscored the importance of accurate environmental control in indoor farming, demonstrating that even slight modifications in light intensity or soil moisture could lead to noticeable differences in plant health and yield. The application of the Blynk mobile app for environmental monitoring control and introduced a user-friendly interface that allowed even those with minimal technical expertise to effectively manage their indoor farming operations. This democratization of technology stands as a testament to the project's success in making advanced agricultural technologies accessible to a broader audience.


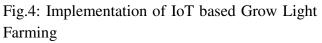


Fig.3: Circuit connection of IoT based Grow Light Farming

User feedback highlighted the app's real-time monitoring features as particularly beneficial, offering insights into the daily and even hourly

needs of their plants, which in turn led to more responsive and informed farming practices. Electrical efficiency emerged as another critical area of focus in the project. The careful selection and implementation of components such as the diode bridge transformer. rectifier. and capacitors ensured that the system not only met the operational demands of the grow lights and sensors but also did so with minimal energy waste. This approach to energy management aligns with global efforts to reduce electricity consumption and greenhouse gas emissions, making the "Grow Light Farming" project an exemplar of environmentally responsible design. technology Water management, facilitated through the automated irrigation system triggered by soil moisture levels, addressed one of the most pressing issues in agriculture today: water scarcity. By ensuring that water was only supplied when necessary, and in the precise amounts needed.





However, the project is not without its challenges and areas for improvement. User interface (UI) optimization of the Blynk app to enhance user engagement and ease of use, scalability of the system to support larger or



PEER REVIEWED OPEN ACCESS INTERNATIONAL JOURNAL

more complex farming operations, and further reduction in energy consumption through improved component efficiency are identified as key focus areas for future development. In summary, the "Grow Light Farming" project, through its innovative use of IoT technology, has made significant strides in enhancing the productivity and sustainability of indoor farming. It has laid a solid foundation for future research and development aimed at overcoming the limitations of traditional agriculture, paving the way for smarter, more efficient, and more sustainable food production methods.



Fig.5: Plants Growth using Iot based Grow Light Farming



Fig.6: Project interaction with mobile app Blynk **CONCLUSION:** The "Grow Light Farming" initiative represents a significant leap forward in the field of controlled environment agriculture, leveraging the cutting-edge capabilities of the Internet of Things (IoT) to usher in a new era of precision farming. At the heart of this project is the innovative use of Node MCU as the central processing unit, which, along with the tailored Blynk mobile app, has revolutionized the way environmental conditions are monitored and adjusted, ensuring optimal plant growth. This bespoke system, designed with sustainability in mind, has proven effective in optimizing resource use, significantly reducing water and consumption through intelligent energy automation and real-time data analytics. The project has not only achieved its goal of enhancing plant growth and productivity but has also provided invaluable insights into the potential of IoT technologies to transform The agriculture. meticulous design and implementation of the system's electrical



PEER REVIEWED OPEN ACCESS INTERNATIONAL JOURNAL

www.ijiemr.org

components have set benchmark for a operational efficiency, showcasing how technology can be harnessed to address some of the most pressing challenges in agriculture today, such as resource conservation and sustainable production. As we reflect on the successes and lessons learned from the "Grow Light Farming" project, it becomes clear that this is just the beginning. The project lays a solid foundation for future research and development in smart agriculture, offering a scalable model that can be adapted to various indoor farming setups. It highlights the critical role of technological innovation in achieving food security and sustainability, providing a roadmap for future initiatives aimed at making agriculture more adaptive, resilient, and environmentally friendly.

FUTURE SCOPE: Indeed, the "Grow Light Farming using IoT" project holds immense potential to address pressing challenges such as food scarcity and environmental degradation. By leveraging advanced technology and sustainable farming practices, this initiative offers a viable solution to increase food production while minimizing environmental impact. The efficient use of resources, including water and land, ensures optimal crop yields even in limited spaces, making it possible to cultivate a significant amount of produce in urban or densely populated areas. Moreover, by utilizing clean energy sources and reducing reliance on traditional farming methods that contribute to pollution and deforestation, "Grow Light Farming using IoT" promotes environmentally friendly crop production. In the face of rising temperatures and environmental instability caused by deforestation, this project provides a ray of hope by offering a sustainable and scalable approach to agriculture that can adapt to changing climate conditions and contribute to restoring balance to our ecosystems.

#### **REFERENCES:**

- Liu, Y., Tang, L., & Jin, Z.; (2020). Smart Agriculture Monitoring and Control System Based on Internet of Things. In 2020 IEEE 3rd International Conference on Information Systems and Computer Aided Education (ICISCAE) (pp. 569-572). IEEE.
- [2] Khan, M. R., Sarwar, S., & Arif, F.; (2019). IoT based Smart Irrigation System for Agriculture. In 2019 1st International Conference on Advances in Science, Engineering and Robotics Technology (ICASERT) (pp. 1-4). IEEE.
- [3] Huang, H., Xu, L., Zhao, W., Liu, Z., & Li, Y.; (2018). An IoT-Based Greenhouse Monitoring System. In 2018 IEEE International Conference on Smart Internet of Things (SmartIoT) (pp. 1-6). IEEE.
- [4] Zeng, Y., & Lu, R. (2019). Design and Implementation of Intelligent Agriculture Monitoring System Based on IoT Technology. In 2019 4th International Conference on Electrical and Information Technologies for Rail Transportation (EITRT) (pp. 548-551). IEEE.
- [5] Rana, M.P.; Sohel, M.S.I.; Akhter, R.; Islam, M.T. Incorporating plants into building design: Benefits, challenges and recommendations. Sustainability 2019, 11, 6757. [Google Scholar]
- [6] Fjeld, T. Veiersted, B.; The effect of indoor foliage plants on health and discomfort symptoms among office workers. Indoor Built Environ. 2012, 21, 37–47. [Google Scholar] [CrossRef]
- [7] Jung, C. Awad, J.; Improving the IAQ for learning efficiency with indoor plants in university classrooms in Ajman, United Arab Emirates. Buildings 2021, 11, 289.[Google Scholar] [CrossRef]
- [8] Jung, C. Awad, J.; The improvement of indoor air quality in residential buildings in



PEER REVIEWED OPEN ACCESS INTERNATIONAL JOURNAL

Dubai, UAE. Buildings 2021, 11, 250. [Google Scholar] [CrossRef]

- [9] Jung, C. Al Qassimi, N.; Investigating the emission of hazardous chemical substances from mashrabiya used for indoor air quality in hot desert climate. Sustainability 2022, 14, 2842. [Google Scholar] [CrossRef]
- [10] Wolverton, B.C. Wolverton, J.D.;
  Interior plants: Their influence on airborne microbes inside energy-efficient buildings. J. Environ. Health 2010, 73, 8–12. [Google Scholar]
- [11] Torpy, F.R. Zavattaro, M. Irga, P.J.; Green wall technology for the phytoremediation of indoor air: A system for the reduction of high CO<sub>2</sub> concentrations. Air Atmos. Oual. Health 2016, 9, 367–376. [Google Scholar] [CrossRef]
- [12] Yin, J.; Zhu, S.; MacNaughton, P. Physiological and cognitive performance

of exposure to biophilic indoor environment. Build. Environ. 2018, 132, 255–262. [Google Scholar] [CrossRef]

- [13] Kabisch, N. Qureshi, S. Haase, D.; Human–environment interactions in urban green spaces—A systematic review of contemporary issues and prospects for future research. Environ. Impact Assess. Rev. 2015, 50, 25–34. [Google Scholar] [CrossRef]
- [14] Costa, A. James, R.; Indoor planting systems and their impact on the well-being and productivity of building occupants. Int. J. Sustain. Built Environ. 2015, 4, 196–207. [Google Scholar]
- [15] Hartig, T. Mang, M. Evans, G.W.; Restorative effects of natural environment experiences. Environ. Behav. 2013, 23, 3– 26. [Google Scholar] [CrossRef]

www.ijiemr.org