


A Peer Revieved Open Access International Journal

www.ijiemr.org

#### **COPY RIGHT**





2019IJIEMR. Personal use of this material is permitted. Permission from IJIEMR must

be obtained for all other uses, in any current or future media, including reprinting/republishing this material for advertising or promotional purposes, creating new collective works, for resale or redistribution to servers or lists, or reuse of any copyrighted component of this work in other works. No Reprint should be done to this paper, all copy right is authenticated to Paper Authors

IJIEMR Transactions, online available on 27<sup>th</sup> May 2019. Link

:http://www.ijiemr.org/downloads.php?vol=Volume-08&issue=ISSUE-05

Title: AN ADVANCED MINING SERVICES IN PREDICTING AND RANKING USER VITALITY ACROSS DYNAMIC AND HIGH DIMENSIONAL DATA SETS

Volume 08, Issue 05, Pages: 233-243.

**Paper Authors** 

## CH. DURGA BHAVANI, DR. A. DAVEEDU RAJU, DR. V. SURYA NARAYANA

Ramachandra college of Engineering, Eluru, Affiliated to JNTU Kakinada.





USE THIS BARCODE TO ACCESS YOUR ONLINE PAPER

To Secure Your Paper As Per UGC Guidelines We Are Providing A Electronic

Bar Code



A Peer Revieved Open Access International Journal

www.ijiemr.org

# AN ADVANCED MINING SERVICES IN PREDICTING AND RANKING USER VITALITY ACROSS DYNAMIC AND HIGH DIMENSIONAL DATA SETS

<sup>1</sup>CH. DURGA BHAVANI, <sup>2</sup>DR. A. DAVEEDU RAJU, <sup>3</sup>DR. V. SURYA NARAYANA

<sup>1</sup>Department of Computer Science and Engineering, Ramachandra college of Engineering, Eluru,
Affiliated to JNTU Kakinada.

<sup>2</sup>Professor in Department of Computer Science and Engineering, Ramachandra College of Engineering, Eluru.

<sup>3</sup>Head of the Department in Computer Science and Engineering, Rama Chandra College of Engineering, Eluru.

<sup>1</sup>durgabhavani.chedugundi@gmail.com, <sup>2</sup>davidrecharge@gmail.com, <sup>3</sup> s\_vadhri@yahoo.co.in

**ABSTRACT:** Social media network solutions have actually prevailed at numerous onlineneighborhoods such as Twitter.com as well as Weibo.com, where countless individuals maintain engaging with each various other each day. One intriguing as well as crucial trouble in the social networking solutions is to rate customers based upon their vigor in a prompt style. A precise ranking listing of customer vigor can profit several celebrations in social media solutions such as the advertisements suppliers as well as website drivers. Although it is extremely appealing to get a vitality-based ranking listing of customers, there are numerous technological difficulties as a result of the huge range and also characteristics of social networking information. In this paper, we suggest a special viewpoint to accomplish this objective, which is measuring individual vigor by evaluating the vibrant communications amongst customers on social media networks. Instances of social media consist of yet are not restricted to socials media in microblog websites and also academicals partnership networks. Without effort, if a customer has numerous communications with his good friends within an amount of time as well as the majority of his buddies do not have several communications with their pals all at once; it is highly likely that this customer has high vigor. Based upon this suggestion, we establish measurable dimensions for individual vigor as well as recommend our initial formula for ranking customers based vigor. Likewise we better think about the common impact in between customers while calculating the vigor dimensions and also recommend the 2nd ranking formula, which calculates individual vigor in a repetitive means. Apart from individual vigor position, we additionally present a vigor forecast trouble, which is likewise of fantastic value for numerous applications in social networking solutions. Along this line, we create a personalized forecast design to address the vigor forecast trouble. To examine the efficiency of our formulas, we accumulate 2 vibrant social.



A Peer Revieved Open Access International Journal

www.ijiemr.org

**Key Terms:** Distributed systems, monitoring data, social networks, user activity, vitalityranking, and vitality prediction.

#### **I.INTRODUCTION**

With of the advancement internet innovation, social networking solution has actually prevailed at lots of on-line systems. The social networking solution helps with the structure of socials media or social connections amongst customers that, as an example, share rate of interest, tasks, and also history as well as physical links. With such solution, customers might remain gotten in touch with each various other and also be educated of close friends' actions such as publishing at a system, and also as a result be affected by each various other. For example, in today's Twitter as well as Weibo (among one of the most prominent social networking websites in China), a customer obtain the instantaneous updates concerning his linked pals' posts as well as can better retweet or comment the posts. Within an amount of time, numerous customers might take various activities such as uploading as well as retweeting at these social networking websites. One fascinating as well as essential trouble is exactly how to rate customers based upon their vigor with historic information [10] A precise vigor position of individuals will certainly supply understanding terrific for several applications in many on the internet social networking websites. For example, on the internet advertisements carriers might make far better method for supplying their advertisements by means of taking into consideration the rated vigor of individuals;

website drivers might make much better methods for on the internet projects (e.g., on the internet study) by means of leveraging the ranking checklist. While it is really encouraging for numerous events to offer a vigor position of customers, there are numerous technological obstacles to tackle this trouble. Initially, to determine the vigor of an individual, we cannot just analyze his very own communication with others, yet checking require likewise into communications of various other individuals jointly. For example, intend one customer has actually had numerous communications with a lot of his pals in an amount of time, we might wrap up various vigor of this individual when a lot of his close friends likewise have actually had numerous communications in the exact same amount of time versus when a lot of his buddies do not have had lots of communications. Second, as the range of social media networks boosts, it ends up being much more difficult to place the vigor of customers since a lot of nodes (customers) might affect the vigor of a specific node (customer). Third, as the social media networks in several on the internet websites develop in time, the vigor of customers might additionally alter gradually. Therefore reliable techniques are required dynamically acquire the vigor of customers at various times.In the literary works, scientists have actually made some initiatives on ranking customers in social



A Peer Revieved Open Access International Journal

www.ijiemr.org

networking websites. For example, in [9], a Twitter individual ranking formula was recommended recognize reliable customers that usually send helpful details. recommended formula generally The functions based upon the user-tweet chart, as opposed to the user-user social chart. An expansion of PageRank formula called Twitter Ranking was established to place Twitter customers based upon their impact. initially construct topic-specific connection network amongst customers, after that use the Twitter Ranking formula customized position. Α disintegration formula is established to gauge the individual impact in Twitter. Additionally, some specific dimensions such as retweets as well as states are established to determine and also place individual impact in Twitter. Nonetheless, the majority of these dimensions measure the impact in a separated means, instead of in a cumulative method. In addition, the emphasis of these approaches gets on impact, which is still various from the vigor that we deal with in this paper.

#### **II.RELATED WORK**

Relevant job can be organized right into 2 groups. The initial group is most appropriate that consists of the service gauging and also placing individual in social media system. The 2nd group has to do with the work with mearsuring customer in network system. Initially, the individual ranking formula in social media system has actually drawled a great deal of focus in the study literary works. The most effective recognized node ranking formulas are Pagerank and also

HITS. Sergey Brin and also Lawrence Web Page [2] recommended the pagerank to rate web sites on the web. Pagerank is a web link evaluation formula which based upon the guided chart (webgraph). The ranking worth shows a relevance of a certain node that stand for the like-hood that customers arbitrarily clicking will certainly come to any type of specific node. As well as, in [11], the writers offered 2 tasting formulas for PageRank effective estimation: Straight tasting and also flexible tasting. Both approaches example the change matrix and also make use of the example in PageRank calculation. The hyper-link-induced subject search (HITS) was established by Jon Kleinberg [9] this formula is a web link evaluation formula which rates the pages. The writers provided a collection of formulas devices for ranking and also rating the websites from the guided chart of Web atmospheres. In addition. this recommended a solution of the idea of authority. PageRank/HITS is to discover crucial web sites that are connected to even more various crucial internet sites and also they do rule out the distinction of nodes payment to web links in all, yet in this paper we intend to locate those nodes that fairly add even more to the communications connected to them. Nevertheless.. Meeyoung Cha et al. [5] suggested a technique to gauge the individual impact in Twitter utilized the guided web links details, and also offer the contrast of 3 fixed steps of impact. Nevertheless, they check out the characteristics of customer impact throughout subjects as well as time which



A Peer Revieved Open Access International Journal

www.ijiemr.org

provide an overview to the complying with study. On The Other Hand, Yuanfeng Track as well as Wilfred Ng et al. [16] recommended an academic evaluation on which regular patterns are possibly efficient for enhancing the efficiency of LTR and afterwards suggest a reliable approach that constant patterns for LTR. Additionally, Weng et al. [18] created a Twitterer ranking formula based upon PageRank to gauge the impact of Twitterers. With a concentrate on both the topical resemblance and also the web link framework into right account, they suggested to determine the impact of individuals in Twitter with a topic-sensitive which suggests the impact of individuals differ in various subjects. Besides, the individual ranking based upon the impact of customer, in [8], [13], the experience is taken into consideration as the ranking element, both of them suggest to gauge the know-how degree for individual with the version info. There are various other ranking aspects for customer position like that ranking the customer with the authority rating. In those customer ranking formulas, the Pagerank suggestions is commonly made use of in, [8] which pay even more interest to the web link evaluation than web content evaluation. The formulas based upon web link evaluation were made use of for determining the ranking element that accomplished as a study task which place the moved e-mails. In [4], [12], their job located that the ranking formulas utilized web link evaluation have far better outcomes than the material approaches. Nevertheless,

the individual ranking is still underexplored with the impact and also experience rating. Rather, in this paper, we concentrate on the position of customer energetic degree in socials media instead of concentrating on determining the impact or various other aspects. Second, the service gauging individual is a fundamental action of the recommended position job. To the most effective of our understanding, the job concerning determining individuals in social media network idea was first of all suggested in [6] that motif recommended to design the customer's network worth which specified as "the anticipated revenue kind sales to various other customers she might affect to purchase" by the version of a Markov arbitrary area. To various kinds of network, the measuring variable is not restricted by the worth of individual, in [5], the job broaden the worth to affect which can much better mirror the features of customer in social media system. Romero et al have actually established the impact of individual based upon the details forwarding task of customer; the impact version is based upon the idea of laziness and also utilized the comparable technique to HITS to evaluate the impact of individuals. Furthermore, in [1], the writer calculating the impact on Twitter by tracking the diffusion of LINK from one individual to an additional with 3 jobs. In addition, those forecasting the private customer or LINK impact by the regression tree design.

#### III. PROPOSED METHODOLOGY

The Initial Ranking Algorithm: Figure 2shows examples of interactions among



A Peer Revieved Open Access International Journal

www.ijiemr.org

users over different time periods in a social network. The number on the top of link denotes the number of interaction. The accumulated number of interactions per user can be defined as follows.

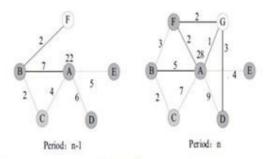


Fig 1: Samples of A Small Group In Social Networking System with 2 adjacent periods

The accumulated number of interactions SAij of a node j (1 \_ j \_ N) in time period i (1 \_ i \_ M) within a social network I is defined as:

$$SA_j^i = \sum_{k \in \{Nei(j)\}} \theta_{kj},\tag{1}$$

Where fNei(j)g represents the collection of individuals that are attached to individual j. As an example, the collected variety of communication of node A in time duration n 1 is 22 in Number 1. In this formula, we think about 2 facets to determine the customer vigor in a social media network. Initially, if the collected variety of communication of node (i.e., SAi j) raises a whole lot over that in the previous period (i.e., SAi1 j ), we believe this customer has high vigor. Particularly, we specify the family member rise of communications per individual as adheres to. The relative increase of interaction of a node j  $(1 \le j \le N)$ 

in time period i  $(1 \le i \le M)$  within a social network I is defined as:

$$IA_j^i = \frac{SA_j^i}{SA_j^{i-1}}.$$
 (2)

We do keep in mind that IAi j might encounter unlimited if SAj i-1 is absolutely no, which suggests that customer j has no communication with any type of customer in time duration i = 1. In this paper, we will certainly make use of a default worth to change the absolutely no. Even more information regarding this will certainly be reviewed in the experiment area. While this

information regarding this will certainly be reviewed in the experiment area. While this proportion really stands for the development price of customer communications with time duration, it still overlooks the shared impact of bordering nodes. For example, in Number 1, we can obtain that the loved one boost of communication for node An as well as node C in time duration n is Ian A = 28 22 as well as Ian C = 9 6 specifically, which suggests the node C has even more family member rise than node A based upon IA. Yet it is likely that the node A is extra energetic than the node C due to the fact that A has 28 communications with 6 next-door neighbors in duration n, which is a lot more than C has. As a result, we wish that the first vigor rating will certainly not just mirror the loved one boost of communication over nearby durations, yet likewise show the outright variety of communications within one duration. Based upon this suggestion, we create the 2nd element with the ordinary variety of communications per individual with all close friends in one duration, which is specified as adheres to. The ordinary communication for individual Si is specified



A Peer Revieved Open Access International Journal

www.ijiemr.org

as: where level j represents the variety of linked buddies for individual j. The term AverageIi j stands for the typical variety of communications of Customer j in

duration i. For example, in Number 1, we can calculate the typical variety of communications for customer An and also individual F as AverageIAn= 286 as well as AverageIFn = 73. As can be seen, the ordinary variety of communications shows a customer's vigor in one duration. As an example, the individual A is extra energetic than the individual F if we describe this ordinary communication dimension

$$AverageI_j^i = \frac{SA_j^i}{degree_j^i}$$
, (3)

Furthermore, we combine both measurements in a linear way as follows. The unified vitality score  $\_ij$  of a node j (1  $\_j$   $\_N$ ) in time period i (1  $\_i$   $\_M$ ) within a social network I is defined as:

$$\alpha_j^i = (1 - \lambda) \frac{SA_j^i}{SA_j^{i-1}} + (\lambda)(AverageI_j^i),$$
(4)

formula. specify above we individual's vigor rating aij with 2 terms as well as incorporate them in a direct method. The very first component, SAi J/ SAi-1 J, shows the vibrant vigor degree in duration i, e.g., Customer A in Number 1 has 22 communications in duration n = 1 as well as 28 communications in duration n. The task degree in duration n is specified as 28 22 which implies the Individual an ends up being extra energetic than the last duration. The 2nd component represents the fixed vigor degree of individual in one duration as

we discussed on the above. Moreover, we have the criterion  $\lambda$  as  $0 \le \lambda \le 1$  in Formula

By adjusting the specification  $\lambda$ , we might stabilize the effect of the family member rise of communication and also the ordinary communication. When  $\lambda$ established as 0, we just take into consideration the loved one boost of communication for individual vigor position. As a matter of fact, if  $\lambda$  is established as 1, we just utilize a customer's typical communication with his good friends for vigor position. In the experiment, we will empirically check out the influence of  $\lambda$ on the efficiency of our formula. Provided a social media network, we will certainly calculate the aij for all nodes (customers) for a defined period, and afterwards rate all nodes according to the worth of αij.

The Iterative Ranking Algorithm: In thisarea, we present the repetitive ranking formula, which takes a repetitive procedure to gauge the vigor of customers within a social media. Communication Appropriation Version In the very first ranking formula, we really designate the communications in between 2 customers similarly as displayed in Formula

1, which basically thinks each of both individuals makes the exact same payment to the communications. Nonetheless, this presumption might not be ideal in technique. For example, among them might be really energetic to connect, while the various other one might be reasonably Consequently, as opposed to just as allotting communications in between the individuals, it might be far better to



A Peer Revieved Open Access International Journal

www.ijiemr.org

designate them according to their vigor. For example, as received Number 2, it appears that individual A is much more energetic than customer F offered the general communications each of them has. Hence, it is practical to presume that customer ads even more to the communications than individual F does. Based upon this instinct, we suggest the adhering to version to allot the communications in between 2 customers.

$$\begin{cases} \left(\theta_{jk}^{i}\right)_{j} = \frac{\alpha_{j}^{i}}{\alpha_{j}^{i} + \alpha_{k}^{i}} \times \theta_{jk}^{i} \\ \left(\theta_{jk}^{i}\right)_{k} = \frac{\alpha_{k}^{i}}{\alpha_{j}^{i} + \alpha_{k}^{i}} \times \theta_{jk}^{i}, \end{cases}$$
(5)

$$\begin{pmatrix} \theta_{jk}^i \end{pmatrix}_{j}$$
 (i)  $\begin{pmatrix} \theta_{jk}^i \end{pmatrix}_{k}$  .....(ii)

where i represents the variety of all communications in between customer j as well as k within period i signifies the reallocated (variety of communications with customer k for individual j. Likewise, \_ ij K) K represents the re-allocated variety of communications with customer i for customer ii signifies the unified vigor rating for nod k within duration i, which can be gotten with Formula 4. From Formula 5, it is simple to see that the amount of allotted two components (i.e., iJ and also ii K) is the variety of all communications I k). For instance, in Number 2 (b), as the combined vigor rating of node A iA is 4 and also the iB is 1, the variety of communications (i.e., i Abdominal Muscle) will certainly be designated right into 2 get rid of the proportion of 4/5ai Abdominal Muscle and also 1/5 ai ABDOMINAL. As well as the node An obtains the allotted variety of communications as 4/5 αi ABDOMINAL =

8 through the side Ei jk as well as the node B obtains the staying. Offered the first unified vigor ratings for all nodes of a social media network, we might re-allocate the communications in between each set of nodes. As a result, we can obtain an upgraded built un variety communications for each and every node (customer), which will certainly be various from the one specified in Formula 1. Especially, the upgraded built up variety of communications for a node will certainly be the amount of re-allocated communications as: Meaning 5: upSAi j. The upgraded collected variety of communications for node j  $(1 \le j \le N)$  in time duration I  $(1 \le i \le N)$ within a social media network I is M) specified as:

$$upSA_i^j = \sum_{k \in \{Nei(j)\}} (\theta_{jk}^i)_j,$$
 (6)

where  $\{Nei(j)\}\$  still denotes the set of users (nodes) that are connected to user (node) j.

Furthermore, after we obtain the update accumulated number of interactions for each node, we could continue update the computing of  $IA^i_j$ ,  $aSA^i_j$  and  $\alpha^i_j$ . Once we get the update  $\alpha^i_j$ , we could continue updating the  $\left(\theta^i_{jk}\right)_j$   $(k \in \{Nei(j)\})$  and  $upSA^j_i$  again. Thus we can see that we may have iterative updates for these measurements. By the end of iteration, we may obtain the final vitality score for each node within a social networking system.

#### **Iterative Ranking Algorithm**

1.Compute the SAi of each node based on definition 1

as the first round iteration

2.Compute the \_i of each node based on definition 4

as the first round iteration

3.for round  $t + 1(t _0)$ 



A Peer Revieved Open Access International Journal

www.ijiemr.org

4.update allocated interactions for each link based on Equation 5

5.update SAi for each node based on Equation 6

6.update \_i for each node

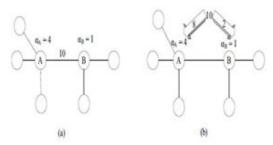


Fig 2: Typical weight allocated with two nodes .oi is the score of user dynmaic activity defined in sec 3.1 which indicated the activity level of each node.

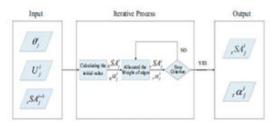


Fig 4: The process of computing the staticdynamic score <u>tSA</u> and the <u>dynmaic</u>-activity score α of each node

In social media network. the communications between individuals resemble the power of system and also the repetitive formula makes the circulation from one customer additional. The circulation instructions are established by the proportion of vigor ratings of 2 linked customers. For example, as received Number 2 (b), the preliminary vigor ratings of nodes A and also B are 4 and also 1, and also the power (i.e., the variety of communications) in between them is 10. Based upon the proportion, A will certainly obtain 4=5 of the power, i.e., a lot more power moving from B to A. Because

of the shared impact of all nodes in a social media network, the proportion of power circulation for two linked nodes might transform a whole lot at the start. Yet it will certainly come close to secure as several versions take place. Therefore, in this paper, we define the quit requirement of our repetitive formula as: as long as the proportion of moved communications in between 2 linked nodes does not transform a lot usually, the repetitive procedure will certainly quit. Moreover, we want to go over the brand-new customer concern regarding our repetitive formula. Within one duration, there might be brand-new individuals included in the social media network for which we do not have any type of monitorings in the last amount of time. As we do not have their vigor ratings in the last amount of time, Formula 4 might not be calculated. To resolve this concern, we make use of the standard of vigor ratings of customers that are readily available in last period as the default worth of brand-new customers' first unified vigor rating as specified in Formula 4. Consequently, the versions over all individuals will certainly proceed till a quit standard is satisfied.

## IV. EXPERIMENTAL EVALUATION

Experimental Data: The experiments weredone with 2 real-world network information collections. Among them is social networking information established and also the various others one is scholastic networking information established. The social networking information collection was accumulated from a social networking system that is really among the largest microblog systems in China as well as has numerous energetic customers daily. The scholastic networking information collection was gathered from the DBLP website that includes countless writers and also short



A Peer Revieved Open Access International Journal

www.ijiemr.org

articles. Compared to the DBLP information collection, the microblog information is a lot more intricate since it consists of a range of info. Table 1 reveals the vital info readily available in the microblog information

Field Name	Field Type	Description
Content	Char[140]	Content of this message
MsgID	Uint32	A given number to mark this message
AuthorID	Uint32	The ID of the author user
Time	Uint32	The time that the message published
RepostedID	Uint32	A list of user ID who have reposted this message
CommentID	Uint32	A list of user ID who have commented this message

Table 1: Attributes of microblog data

range over 76GB. There are a great deal of characteristics (e.g., vibrant customer tasks) taking place every min within the microblog system. As a result we divided all information right into hrs as well as take into consideration each hr as a period. In overall, there are 168-hour information. With the information in each amount of time (i.e., hr). we might create a social media based upon all tasks taking place within the moment duration. Each node of network is an individual and also each web link stands for the communications in between 2 customers. The common communication we take into consideration is the repost (i.e., retweet) actions. As an example, if Individual A reposts a blog post developed by Customer B, there will certainly be a web link in between them. As well as we will certainly count the variety of all repostings in between An individual as well as B customer and also take into consideration the matter as a weight connected with the web link in between them. Keep in mind that, as one microblog uploaded by one customer might be reposted by several various other individuals, one microblog might ultimately create several web links or rises of web link weight in between them. Although there is typically material info (e.g., message remark, LINK as well as

hash-tag) connected with each message, we will certainly rule out such details due to the fact that our emphasis gets on ranking individual vigor from network perspective. The scholastic network information we make use of is much less complex. Each writer is dealt with as one node. If two writers co-authors on one paper, one undirected web link in between them is produced. And also if there are numerous co-author documents in between 2 writers, we utilize the variety of co-authored documents as the weight of web link. Given that many seminars are held each year, we divided the entire information right into years as well as think about every year as a scholastic period for the network information. Subsequently, we have a collection of networks for both information collections. In tables 2 as well as 3, we reveal some data of those networks. Keep in mind that, the individuals in tables 2 and also 3 suggest the on-line customers that have actually published info to the social media network system.

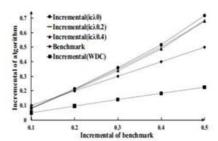


Fig 6: A comparison with converged iterations versus different injection

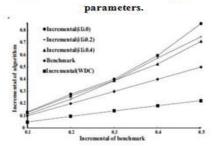


Fig7: A comparison with one iteration versus different injection parameters.

Vol 08 Issue05, May 2019 ISSN 2456 - 5083 Page 241



A Peer Revieved Open Access International Journal

www.ijiemr.org

#### V.CONCLUSION

In this paper, we offered a research on customer vigor position as well as forecast in social networking solutions such as microblog application. Especially, initially presented an individual vigor ranking issue, which is based upon vibrant communications in between customers on socials media. To fix this trouble, we established 2 formulas to place customers based upon vigor. While the very first formula functions based upon established 2 customer vigor dimensions, the 2nd formula even more considers the shared impact amongst customers while calculating the vigor dimensions. After that we offered an individual vigor forecast trouble as well as presented a regression based approach for the forecast job. Extensive experiments on 2 real-world information collections that are accumulated from various domain names plainly show the efficiency of our position as well as forecast approaches. The exact outcomes of both customer vigor position as well as forecast might profit several celebrations in various social networking solutions, e.g., an individual vigor ranking listing can assist advertisements companies to far better present their advertisements to energetic individuals as well as get to even more target markets.

#### VI. REFERENCES

- [1] Robert Goodell Brown. Smoothing, forecasting and prediction of discrete time series. Courier Corporation, 2004.
- [2] Christopher S Campbell, Paul P Maglio, Alex Cozzi, and Byron Dom. Expertise identification using email communications. In Proceedings of the twelfth international conference on Information and knowledge management, pages 528–531. ACM, 2003.
- [3] Meeyoung Cha, Hamed Haddadi, Fabricio Benevenuto, and P Krishna

- Gummadi. Measuring user influence in twitter: The million follower fallacy. ICWSM, 10(10-17):30, 2010.
- [4] Pedro Domingos and Matt Richardson. Mining the network value of customers. In Proceedings of the seventh ACM SIGKDD international conference on Knowledge discovery and data mining, pages 57–66. ACM, 2001.
- [5] Philip E Brown Junlan Feng. Measuring user influence on twitter using modified k-shell decomposition. 2011.
- [6] Jian Jiao, Jun Yan, Haibei Zhao, and Weiguo Fan. Expertrank: An expert user ranking algorithm in online communities. In New Trends in Information and Service Science, 2009. NISS'09. International Conference on, pages 674–679. IEEE, 2009.
- [7] Jon M Kleinberg. Authoritative sources in a hyperlinked environment. Journal of the ACM (JACM), 46(5):604–632, 1999.
- [8] Shamanth Kumar, Fred Morstatter, and Huan Liu. Twitter data analytics. Springer, 2014.
- [9] Eytan Bakshy, Jake M Hofman, Winter A Mason, and Duncan J Watts. Everyone's an influencer: quantifying influence on twitter. In Proceedings of the fourth ACM international conference on Web search and data mining, pages 65–74. ACM, 2011.
- [10] Sergey Brin and Lawrence Page. Reprint of: The anatomy of a largescale hypertextual web search engine. Computer networks, 56(18):3825–3833, 2012.
- [11] Wenting Liu, Guangxia Li, and James Cheng. Fast pagerank approximation by adaptive sampling. Knowledge and Information Systems, 42(1):127–146, 2015.
- [12] Rada Mihalcea. Graph-based ranking algorithms for sentence extraction, applied to text summarization. In Proceedings of the



A Peer Revieved Open Access International Journal

www.ijiemr.org

ACL 2004 on Interactive poster and demonstration sessions, page 20. Association for Computational Linguistics, 2004.

analysis. Information Technology and Management, 15(1):51–63, 2014.

[14] Tore Opsahl, Filip Agneessens, and John Skvoretz. Node centrality in weighted networks: Generalizing degree and shortest paths. Social networks, 32(3):245–251, 2010.



CH. Durga Bhavani,
Department of Computer
Science and Engineering,
Ramachandra college of
Engineering, Eluru,

Affiliated to JNTU Kakinada. durgabhavani.chedugundi@gmail.com



Dr. A. Daveedu Raju,
Professor in
Department of
Computer Science and
Engineering,
Ramachandra College

of Engineering, Eluru. davidrecharge@gmail.com



Dr. V. Surya Narayana
3, Head of the
Department in
Computer Science and
Engineering, Rama
Chandra College of
Engineering, Eluru

[13] Amin Omidvar, Mehdi Garakani, and Hamid R Safarpour. Context based user ranking in forums for expert finding using wordnet dictionary and social network