

A Peer Revieved Open Access International Journal

www.ijiemr.org

COPY RIGHT





2019IJIEMR. Personal use of this material is permitted. Permission from IJIEMR must

be obtained for all other uses, in any current or future media, including reprinting/republishing this material for advertising or promotional purposes, creating new collective works, for resale or redistribution to servers or lists, or reuse of any copyrighted component of this work in other works. No Reprint should be done to this paper, all copy right is authenticated to Paper Authors

IJIEMR Transactions, online available on 8TH May 2019. Link

:http://www.ijiemr.org/downloads.php?vol=Volume-08&issue=ISSUE-05

Title: FABRICATION OF SMOKE FILTER TO DECREASE POLLUTANT EMISSIONS FROM DIESEL ENGINE

Volume 08, Issue 05, Pages: 74-82.

Paper Authors

A.USHA RANI, DR.N.S.PRASANNA RAO, MR.CH.SANTOSH

Ashoka Institute Of Engineering & Technology Telangana





USE THIS BARCODE TO ACCESS YOUR ONLINE PAPER

To Secure Your Paper As Per UGC Guidelines We Are Providing A Electronic

Bar Code



A Peer Revieved Open Access International Journal

www.ijiemr.org

FABRICATION OF SMOKE FILTER TO DECREASE POLLUTANT EMISSIONS FROM DIESEL ENGINE

¹A.USHA RANI, ²DR.N.S.PRASANNA RAO, ³MR.CH.SANTOSH

¹M.Tech, Ashoka Institute Of Engineering & Technology Telangana

²Professor and Head, Ashoka Institute Of Engineering & Technology Telangana

³Assistant professor, Ashoka Institute Of Engineering & Technology Telangana

ABSTRACT:Diesel engines have high proficiency, solidness, and unwavering quality together with their low-working expense. These essential highlights make them the most favored motors particularly for rock solid vehicles. The enthusiasm for diesel motors has risen generously step by step. Notwithstanding the across the board utilization of these motors with numerous points of interest, they assume an imperative job in ecological contamination issues around the world. Diesel motors are considered as one of the biggest supporters of ecological contamination brought about by fumes outflows, and they are in charge of a few medical issues also. The four fundamental poison discharges from diesel motors (carbon monoxide-CO, hydrocarbons-HC, particulate issue PM and nitrogen oxides-NOx) and control frameworks for these emanations (diesel oxidation impetus, diesel particulate channel and specific reactant decrease) are examined. Each sort of emanations and control frameworks is exhaustively analyzed. The present undertaking manages the manufacture of channel type emanation controller appropriate for cinching to diesel motor for upgrading the control of discharges when utilization.

Keywords: Diesel engine, Emission control system

SCOPE OF WORK

Exhaust systems are independent frameworks that decrease carbon monoxide (CO), unburned hydrocarbons (HC) and aldehydes. These fumes discharges are by and large connected with contributing fundamentally to air contamination issues and are in charge of bothering to the eyes and respiratory framework. They can likewise cause sickness, migraines and tiredness. These impacts are additionally

intensified in encased spaces, for example, stockrooms, passages and mines.

Wellbeing and Safety Guidance 187 HS (G)187 This guide, gives reasonable exhortation to managers on the best way to control introduction to diesel motor fumes discharges (DEEE's) in the working environment, thus ensures the strength of representatives and other people who might be uncovered. The direction likewise subtleties the utilization of diesel fumes gas



A Peer Revieved Open Access International Journal

www.ijiemr.org

after treatment frameworks, for example, exhaust systems and diesel ash particulate snares to evacuate particulate issue. The Health and Safety Executive (HSE) The Diesel Engine Exhaust Emissions rules have proposals for wellbeing insurance against presentation to diesel vapor.

Low Emissions Zone (LEZ) To lessen the contamination into London's air from vehicle debilitates, vehicles, for example, HGVs, vans, mentors and transports should be adjusted to fulfill fixing guidelines or pay to drive through the capital Best Practice Guide (BPG) Outlines direction for the control of residue and emanations from building locales. giving careful consideration to go 4x4 romping hardware and plant. The guide additionally proposes fitting particulate channels to non-street portable hardware (NRMM) to lessen particulate discharges for Transport The Emission Standards for Non-Road Mobile Machinery is committed to decreasing outflows from NRMM is a piece of the EU's technique to diminish air contamination. These enactments fix outflows from diesel motors.

OBJECTIVES OF THE STUDY

- 1. To examination the present utilizing discharge controls frameworks.
- 2. to examination the creation procedure of making channel type outflow control hardware.
- 3. To check the present emanations in diesel motor with substance proportions.

- 4. To check the emanations in the wake of collecting new channel.
- 5. To think about both the discharge proportions when for all intents and purposes.

LITERATURE REVIEW

A few strategies have been looked into and created to decrease dangerous discharge constituents from diesel motors at the source level. Some of such widely researched methods are:

- Variations of Injection Pressure and Nozzle Geometry
- Pre-Mixed Combustion
- Water Injection or mixes of at least two of above.
- Retarded and split fuel infusion
- Exhaust Gas Recirculation (EGR)

Environmental change is being considered a worldwide natural danger brought about by individuals. It is viewed as the second most major issue that the world faces and has achieved outcomes that influence life unfavorably (European Commission 2011). The real ones of these impacts are normal 0.8 C an Earth-wide temperature boost above pre-modern dimensions, 0.09 C warming and acidifying of sea since 1950s, 3.2 cm ocean levels rising every decade, an uncommon number of extraordinary warmth waves in a decade ago, and dry season influencing sustenance crop developing territories (Levitus et al. 2012; Meyssignac and Cozenage 2012; McKenzie and Wolf 2010; Li et al. 2009;

[1] Heyder et al. 2011; Dai

Except if the present alleviation, responsibilities, and promises are



A Peer Revieved Open Access International Journal

www.ijiemr.org

completely actualized, the negative impacts of environmental change will go on. It is normal that a warming of 4 _C and ocean level ascent of 0.5–1 m can happen as ahead of schedule as 2060s (Huddleston 2012). The nursery impact is a characteristic procedure that assumes a noteworthy job in molding the world's atmosphere. Human exercises, particularly consuming nonrenewable energy sources, have added to the improvement of the characteristic nursery impact. This upgraded nursery impact comes from an expansion in the air fixations called ozone depleting substances (Jain 1993; Saxena 2009). Ozone harming substances in the air lead to environmental change. The significant ozone depleting substances transmitted into the air through human exercises are carbon dioxide, methane, nitrous oxide, and fluorinated gases (hydro fluorocarbons, per fluorocarbons, and sulfur hexafluoride) (Venkataraman et al. 2012;

[2] Wei et al. 2008;

Carbon dioxide (CO2) has the biggest rate among the green house gases, and it is the fundamental reason of an Earth-wide The temperature boost. worldwide emanation of carbon dioxide has achieved 34 billion tons with an expansion of 3 % in 2011 (Olivier et al. 2012). All through the world, CO2 emanations are right now around 35,000 million metric tons for every year. Except if the dire arrangements are placed in real life, CO2 outflows will be anticipated to ascend 41,000 million metric tons for each year in 2020s. Notwithstanding warming in atmosphere frameworks, the ascending of CO2 focus in the environment drives sea fermentation because of disintegrations (The Potsdam Institute for Climate Impact Research and Climate 2012).

The Intergovernmental Panel on Climate Change (IPCC) expressed in the Synthesis Report that, "without extra atmosphere expansion approaches. an of pattern worldwide ozone harming substance discharges from human sources would have progressed toward becoming by a range from 25 to 90 % somewhere in the range of 2000 and 2030" (IPCC 2007). In the Fourth Assessment Report, IPCC has anticipated a worldwide temperature ascending somewhere in the range of 1.1 and 6.4 C, and a worldwide ocean level ascending somewhere in the range of 7 and 23 crawls by 2100. As per the IPCC, worldwide ozone depleting substance outflows must be diminished to 50- 85 % underneath year 2000 dimensions by 2050 to constrain warming to 2– 2.4 _C. To most likely achieve this objective, ozone depleting substance discharges from all parts must be diminished through a multi-generational exertion (IPCC 2007).

METHODOLOGY

Computer aided design information trade is a methodology of information trade used to interpret information between various Computer-supported structure (CAD) composing frameworks or among CAD and other downstream CAD frameworks.

Numerous organizations utilize diverse CAD frameworks inside and trade CAD information with providers, clients and subcontractors. Transfer of information is



A Peer Revieved Open Access International Journal

www.ijiemr.org

vital so that, for instance, one association can be building up a CAD show, while another performs examination chip away at a similar model; in the meantime a third association is in charge of assembling the product. The CAD frameworks as of now accessible in the market contrast not just in their application points, UIs and execution levels, yet in addition in information structures and information formats along these lines exactness in the information trade process is of principal significance and strong trade systems are needed. The trade procedure targets principally the geometric data of the CAD information however it can likewise target different viewpoints, for example, metadata, learning, fabricating data, resiliences and get together structure. There are three alternatives accessible for CAD information trade: direct model interpretation, nonpartisan record trade and outsider interpreters

DIRECT MODEL TRANSLATION

Direct information interpreters give an immediate arrangement which involves deciphering the information put away in an item database straightforwardly starting with one CAD framework group then onto the next, more often than not in one stage. There as a rule exists a nonpartisan database in an immediate information interpreter. structure of the impartial database must be general, administered by the base required meanings of any of the displaying information types, and be autonomous of merchant format.Major frameworks, for example, Solid Works, PTC Creo, Siemens NX and CATIA can specifically peruse as well as compose other CAD positions, essentially by utilizing File Open and File Save As options. This choice is constrained by the way that most CAD designs are exclusive in this way immediate interpreters are normally unidirectional, halfway utilitarian and not institutionalized

- IGES (Initial Graphics Exchange Specification) – began around the late 1970s and at first distributed by the American National Standards Institute (ANSI) in 1980 going before the substantial scale arrangement of the CAD innovation in the industry.[7] This document position considers the item definition as a record of elements, with every element being spoken to in an application-free format.[2] After the underlying arrival of STEP (ISO 10303) in 1994. enthusiasm for further advancement of IGES declined, and Version 5.3 (1996) was the last distributed standard.[4]
- DXF (Drawing trade Format) created via Autodesk in 1982 as their information interoperability arrangement AutoCAD among and other CAD frameworks. The DXF is fundamentally 2Dbased and its arrangement is a labeled information portrayal of all the data contained in an AutoCAD drawing record, which implies that every datum component in the document is gone before by a whole number that is known as a gathering code showing the sort of following information component. As most business application programming designers have bolstered Autodesk's local DWG as the organization for AutoCAD information interoperability, DXF has turned out to be less useful.[2]



A Peer Revieved Open Access International Journal

www.ijiemr.org

- **PDES** (Product Data Exchange Specification) - began in 1988 under the Product Definition Data Interface (PDDI) consider done by McDonnell Aircraft Corporation for the benefit of the U.S. Aviation based armed forces. PDES was intended to totally characterize an item for all applications over its normal life cycle, including geometry, topology, resistances, connections. qualities, and highlights important to totally characterize a section or get together of parts. PDES can be seen as a development of IGES where authoritative and innovative information have been included. Truth be told, the later PDES contained IGES. The improvement of PDES under the direction of the IGES association and in close joint effort with the International Organization for Standardization (ISO) prompted the introduction of STEP.[2]
- STEP (ISO 10303 Standard for the Exchange of Product display information) – the work with the ISO 10303 standard was started in 1984 and at first distributed in 1994, with the target to institutionalize the trading of item information between PLM frameworks. It is an exhaustive arrangement of details covering a wide range of item types and numerous life cycle stages. STEP utilizes the unbiased ISO 10303-11 design, otherwise called an EXPRESS pattern. The EXPRESS construction characterizes the information types as well as relations and tenets applying to them.STEP bolsters information trade, information sharing and information filing. For information trade, STEP characterizes the short lived type of

- the item information that will be exchanged between a couple of uses.
- 203 (ConFIGUREuration controlled 3D plans of mechanical parts and gatherings) Mainly utilized for 3D plan and item structure. A subset of AP214 however most generally utilized.
- 210 (Electronic get together, interconnect and bundling plan) CAD frameworks for printed circuit board.
- 212 (Electrotechnical structure and establishment) CAD frameworks for electrical establishment and link tackle.
- 238 (STEP-NC Application translated model for mechanized numerical controllers) CAD, CAM, and CNC machining process data.
- 242 (Managed demonstrate based 3D designing) the converging of the two driving STEP application conventions, AP 203 and AP 214.
- Para strong XT some portion of the Parasolid geometric demonstrating piece initially created by Shape Data and presently claimed by Siemens PLM Software.[10] Parasolid can speak to wireframe, surface, strong, cell and general non-complex models. It stores topological and geometric data characterizing the state of models in transmitting documents. These records have a distributed configuration so applications can approach Para strong models without essentially utilizing the Para kernel.[11] Para strong is equipped for tolerating information from other modeler positions. Its one of a kind tolerant demonstrating usefulness can oblige and make up for less precise data.



A Peer Revieved Open Access International Journal

www.ijiemr.org

Outsider TRANSLATORS:

A few organizations spend significant time information interpretation programming that can peruse from one CAD framework and compose the data in another CAD framework position. There are a bunch of organizations, including Datakit, Spatial Corp, and Tech Soft 3D, that give low-level programming toolboxs to specifically peruse and compose the significant CAD document designs. Most CAD engineers permit these toolboxs, to add import and fare capacities to their items. There are additionally countless that utilization the low-level interpretation toolboxs as the reason for building independent end-client interpretation and approval applications. Among these organizations are International Technic Group Incorporated (ITI), Trans Magic, and Core Technologies. These frameworks have their own exclusive middle of the road design some of which will permit looking into the information amid interpretation. A portion of these interpreters work remain solitary while others require either of the CAD bundles introduced on the interpretation machine as they use code (APIs) from these frameworks to peruse/compose the information.

The most widely recognized CAD information trade issues by means of unbiased organizations are:

- loss of the design structure
- change the names of parts with numbers or names alloted to the indexes where they are put away
- loss of bodies from the gatherings

- displace of subtleties of their right position in respect to the first model
- loss of the first shade of the parts
- visualization of subtleties of their right position with respect to the first model
- displaying the development lines that are covered up in the first item
- modification in the realistic data
- modification on empty bodies into strong bodies.

Some CAD frameworks has a usefulness to look at geometry of two models. So, client can think about the model when interpretation starting with one CAD then onto the next one to evaluate nature of the interpretation. and to fix discovered imperfections. Be that as it may, regularly such functionalities can analyze just decorations of two models. It is extremely hard algorithmic issue to analyze topological components of two 3D models and reestablish their associativity to demonstrate gatherings of adjusted appearances, in light of the fact that there are altogether different portrayal of geometry information in various CAD frameworks, however once in a while it is conceivable. For example, the segment LEDAS Geometry Comparison dependent on C3D bit can be incorporated in CAD framework (like Autodesk Inventor, [18]) to look at 3D models and pinpoint the majority of the contrasts between them.



A Peer Revieved Open Access International Journal

www.ijiemr.org



FIGURE PLANE VIEW OF THE SMOKE FILTER

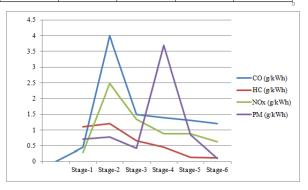
RESULTS

GLASS BEAD OR WALNUT SHELL BLASTING:

Glass globule or walnut shell impacting are viable in expelling metallic surface tainting without harming the surface. It is at times important to turn to impacting with clean sand to reestablish intensely tainted surfaces, for example, tank bottoms, however care must be taken to be sure the sand is really perfect, isn't reused and does not roughen the surface. Steel shot impacting ought not be utilized as it will sully the hardened steel with an iron store. Tempered steel wire brushing or light granulating with clean aluminum oxide grating plates or flapper wheels are useful. Granulating or cleaning with crushing wheels or ceaseless belt sanders will in general overheat the surface layers to the point where opposition can't be completely reestablished even with ensuing pickling.

TABLE PRACTICAL VALUES OF NORMAL DIESEL ENGINE COLD SHOT EMISSIONS

Emission percentages	CO (g/kWh)	HC (g/kWh)	NO _x (g/kWh)	PM (g/kWh)
percentages				
Stage-1	0.45	1.1	0.28	0.712
Stage-2	4	1.2	2.48	0.776
Stage-3	1.5	0.66	1.336	0.416
Stage-4	1.4	0.46	0.88	3.69
Stage-5	1.3	0.13	0.888	0.84
Stage-6	1.21	0.11	0.621	0.09



GRAPH PRACTICAL VALUES OF NORMAL DIESEL ENGINE COLD SHOT EMISSIONS

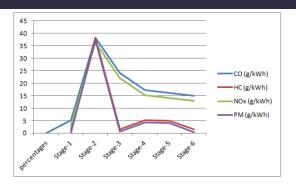
TABLE PRACTICAL VALUES OF NORMAL DIESEL ENGINE HOT SHOT EMISSIONS

Emission	CO (g/kWh)	HC (g/kWh)	NO _x (g/kWh)	PM (g/kWh)
percentages				
Stage-1	5.17	1.27	3.15	0.27
Stage-2	38.3	38.3	36.34	37.3
Stage-3	24.15	1.62	22.14	0.62
Stage-4	17.25	5.28	15.23	4.28
Stage-5	16.1	5.05	14.01	4.05
Stage-6	14.95	1.48	12.91	0.48



A Peer Revieved Open Access International Journal

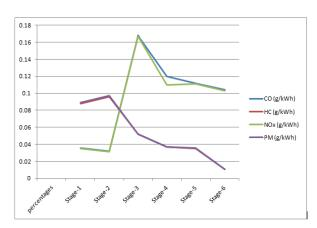
www.ijiemr.org



GRAPH PRACTICAL VALUES OF NORMAL DIESEL ENGINE HOT SHO EMISSIONS

TABLE NORMAL DIESEL ENGINE COLD SHOT EMISSION

Emission	CO (g/kWh)	HC (g/kWh)	NO _x (g/kWh)	PM (g/kWh)
percentages				
Stage-1	0.036	0.088	0.035	0.089
Stage-2	0.032	0.096	0.031	0.097
Stage-3	0.168	0.052	0.167	0.0523
Stage-4	0.12	0.0368	0.11	0.0369
Stage-5	0.112	0.035	0.111	0.0356
Stage-6	0.104	0.0104	0.103	0.0105



GRAPH NORMAL DIESEL ENGINE COLD SHOT EMISSION

CONCLUSION

• The smoke channel attributes of primary poison discharges (CO, HC, PM, and NOx) from diesel motors and control advances of these contamination emanations with benchmarks and directions. Among these contamination emanation, CO and HC

are discharged in light of inadequate burning and unburned fuel while NOx outflows are caused as a result of high ignition temperatures over 1,600 °C. With respect to PM emanations, the reasons of PM outflows are agglomeration of extremely little particles of incompletely consumed fuel, halfway consumed lube oil, fiery remains substance of fuel oil and chamber lube oil or sulfates and water.

- These toxin emanations effectsly affect condition and human wellbeing. Despite the fact that numerous applications have been actualized on diesel motors to avoid destructive impacts of these toxin emanations and to meet stringent outflow directions, simply after treatment discharge control frameworks are of the possibility to wipe out the poison discharges from diesel fumes gas.
- To control these contamination outflows as wanted is just conceivable with after treatment frameworks. Diesel fumes after treatment frameworks incorporate DOC, DPF, and SCR. These frameworks are the most asked for segments particularly for rock solid diesel motors and normally a blend of DOC, DPF, and SCR has been individually utilized for the concurrent expulsion of primary toxin outflows from diesel motor fumes.
- The temperature of diesel fumes gas importantly affects diminishing poison emanations. Other than impetus type, space speed of fumes gas, and emanation structure are alternate parameters influencing the proficiency. With the after treatment emanation control frameworks, it is



A Peer Revieved Open Access International Journal

www.ijiemr.org

conceivable to decrease the harm of the contamination outflows on air contamination, to satisfy discharge guidelines and prerequisites, and to keep the unsafe impacts of poison emanations on condition and human wellbeing. Because of these missions. emanation control frameworks are most extreme significance around the world. For the total pulverization of contaminating emanations from diesel motors, further investigations and inquires about on the after treatment outflow control frameworks ought to be increased and proceeded.

REFERENCES

- [1] [1] heyder et al. 2011; daiissn: 0022-1767 page 1-2
- [2] wei et al. 2008; pages 240-247 issn: 1045-2257
- [3] (prasad and bella 2010). issn: 1936-6612 page 3-7
- [4] allansson et al. 2002). issn: 0267-... 20, pages 22-40

- [5] chen m, schirmer k (2003) issn: 2053-230 pages 61-68
- [6] golunski se (2010) issn 1754-5692 pages 677–856 (2010)
- [7] rc-Zone.com (2009). "Tungsten Selection" (PDF). Carlsbad, California: Arc-Zone.com. Recovered 15 June 2015.
- [8] Cary, Howard B.; Helzer, Scott C. (2005). Present day welding innovation. Upper Saddle River, New Jersey: Pearson Education. ISSN 0-13-113029-3.
- [9] Jeffus, Larry F. (1997). Welding: Principles and applications (Fourth ed.). Thomson Delmar. ISBN 978-0-8273-8240-4.
- [10] Jeffus, Larry (2002). Welding: Principles and applications (Fifth ed.). Thomson Delmar. ISSN 1-4018-1046-2.
- [11] Lincoln Electric (1994). The strategy handbook of circular segment welding. Cleveland: Lincoln Electric. ISSN 99949-25-82-2.
- [12] Miller Electric Mfg Co (2013). Rules For Gas Tungsten Arc Welding