

A Peer Revieved Open Access International Journal

www.ijiemr.org

### COPY RIGHT



2018IJIEMR. Personal use of this material is permitted. Permission from IJIEMR must

be obtained for all other uses, in any current or future media, including reprinting/republishing this material for advertising or promotional purposes, creating new collective works, for resale or redistribution to servers or lists, or reuse of any copyrighted component of this work in other works. No Reprint should be done to this paper, all copy right is authenticated to Paper Authors

IJIEMR Transactions, online available on 5th Dec 2018. Link

:http://www.ijiemr.org/downloads.php?vol=Volume-07&issue=ISSUE-12

Title: FIR FILTER DESIGN AND ITS IMPLEMENTATION FOR HIGH LEVEL MODELLING FOR DSP APPLICATIONS

Volume 07, Issue 12, Pages: 1004–1013.

**Paper Authors** 

### LINGAIAH JADA, K.PAKKIRAPPA, P.JHANSI RANI

Arjun College Of Technology & Sciences





USE THIS BARCODE TO ACCESS YOUR ONLINE PAPER

To Secure Your Paper As Per UGC Guidelines We Are Providing A Electronic Bar Code



PEER REVIEWED OPEN ACCESS INTERNATIONAL JOURNAL

www.ijiemr.org

### FIR FILTER DESIGN AND ITS IMPLEMENTATION FOR HIGH LEVEL MODELLING FOR DSP APPLICATIONS <sup>[1]</sup> LINGAIAH JADA, <sup>[2]</sup>K.PAKKIRAPPA, <sup>[3]</sup> P.JHANSI RANI

<sup>[1]</sup> HOD & Associate Professor , Arjun College Of Technology & Sciences
<sup>2]</sup> Assistant Professor, Arjun College Of Technology & Sciences
<sup>[3]</sup>VLSI Design (M.Tech), Arjun College Of Technology & Sciences

### **ABSTRACT:**

Transpose-form limited drive reaction (FIR) structures are intrinsically pipelined and bolster numerous consistent duplication (MCM) results in noteworthy sparing of calculation. Be that as it may, transpose-shape setup does not specifically bolster the square handling dissimilar to coordinate frame design. In this paper, we investigate the likelihood of acknowledgment of square FIR channel in transpose-from setup for zone postpone effective acknowledgment of extensive request FIR channels for both settled and reconfigurable applications. In view of detail computational examination of transpose-frame setup of FIR channel we have determined a stream chart for transpose-from square FIR channel with upgraded enlist multifaceted nature. A summed up square plan is exhibited for transpose-from FIR channel. We have inferred a general multiplier based design for the proposed transpose-frame square channel for reconfigurable applications. A low-multifaceted nature configuration utilizing MCM conspire is likewise introduced for the square execution of settled FIR channels. Execution correlation demonstrates that the proposed structure includes essentially less zone defer item (ADP) and less vitality per test (EPS) than the current square direct-shape structure for medium or substantial channel lengths while for the short-length channels, the current square direct-frame FIR structure has less ADP and less EPS than the proposed structure. ASIC amalgamation result demonstrates that the proposed structure for square size 4 and channel length 64 include 42% less ADP and 40% less EPS than the best accessible FIR structure proposed for reconfigurable applications. For a similar channel length and a similar square size, the proposed structure includes 13% less ADP and 12.8% less EPS than that of the current direct-from square FIR structure. In light of these discoveries, we present a plan for the choice of direct-frame and transpose-shape setup in view of the channel lengths and square length for getting zone postponement and vitality proficient square FIR structures.

#### 1. INTRODUCTION:

Limited motivation reaction (FIR) advanced channel is generally utilized in a few computerized flag preparing applications, for example, discourse handling, boisterous speaker evening out, reverberate wiping out, versatile commotion abrogation, and different correspondence applications



PEER REVIEWED OPEN ACCESS INTERNATIONAL JOURNAL

www.ijiemr.org

including programming characterized radio (SDR) and so on [1]. A significant number of these applications require FIR channels of extensive request to meet the stringent recurrence determinations [2]- [4]. All the time these channels need to help high inspecting rate for rapid advanced correspondence [5]. The quantity of duplications and augmentations required for each channel yield, nonetheless, increments directly with the channel arrange. Since, there is no repetitive calculation accessible in the FIR channel calculation, continuous execution of an expansive request FIR channel in an asset obliged condition is a testing undertaking. Channel coefficients all the time stay steady and known from the earlier in flag preparing applications. This component has been used to diminish the many-sided quality of acknowledgment of increases. A few plans have been proposed by different scientists for productive acknowledgment of FIR channels (having settled coefficients) utilizing appropriated number juggling (DA) [22] and numerous consistent increase (MCM) strategies [10], [13]– [16]. DA-based plans utilize look-into tables (LUTs) to store pre-figured outcomes to lessen the computational multifaceted nature. The MCM technique then again decreases the quantity of increments the acknowledgment required for of augmentations by regular subexpression sharing, when a given information is duplicated with an arrangement of constants. The MCM conspire is more viable when a typical operand is duplicated with more number of constants. Hence, MCM conspire is appropriate for the usage of expansive request FIR channels with settled coefficients. Be that as it may, MCM squares can be framed just in the transpose shape design of FIR channels. Square handling strategy is prevalently used to determine highthroughput equipment structures. Not exclusively does it give throughput-adaptable plan yet additionally enhances the zone postpone productivity. The induction of square based FIR structure is straight-forward when coordinate from arrangement is utilized [21] though the transpose-shape setup does not specifically bolster square preparing. Be that as it may, take the computational preferred to standpoint of the MCM, FIR channel is required to be acknowledged by transpose shape arrangement. Aside from that, transpose shape structures are inalienably pipelined and assume to offer higher working recurrence to help higher examining There are few rate. a applications, for example, SDR channelize where FIR channels should be actualized in a reconfigurable equipment to help multistandard remote correspondence [6]. A few outlines have been proposed amid the most recent decade for proficient acknowledgment of reconfigurable FIR (RFIR) utilizing general multipliers, and steady augmentation plans [7]- [12], [17], [18]. A programmable duplicate aggregator based processor is proposed in [7] for FIR separating. The zone and power necessity of these models are fundamentally vast and, hence, they are not appropriate of SDR channelizer. The structure of [9] is multiplier-based and utilizes poly-stage deterioration plot. In [10], a reconfigurable FIR channel design utilizing calculation sharing vector-scaling procedure of [8] has



PEER REVIEWED OPEN ACCESS INTERNATIONAL JOURNAL

#### www.ijiemr.org

been proposed. In [11], a programmable marked digit (CSD) accepted based engineering was proposed utilizing Booth encoding to create halfway items and Wallace tree snake for expansion of incomplete items. Chen et al [12] have proposed a CSD-based reconfigurable FIR channel where the non-zero CSD esteems are altered to diminish the exactness of channel coefficients without noteworthy effect on channel conduct. Be that as it may, reconfiguration the overhead is fundamentally extensive and does not give a territory postpone proficient structure. The designs of [8]- [12] are more proper for bring down request channels and they are not appropriate for channel channels because of their extensive territory manysided quality. Consistent move technique (CSM) and programmable move strategy (PSM) have been proposed in [16], [17] for RFIR channels particularly for SDR channelizer. As of late, Park et al. [18] have proposed a fascinating circulated number juggling (DA) based design for RFIR The current multiplier-based channel. structures utilize either coordinate frame setup or transposeform design. In any case, the multiplier-less structures of [16], [17] utilize transpose-frame arrangement though the DA-based structure of [18] utilizes coordinate shape design. Be that as it may, we don't locate a particular square based plan for RFIR channel in the writing. A square based RFIR structure can undoubtedly be determined utilizing the plan proposed in [20], [21]. Be that as it may, we find that the square structure acquired from [20], [21] isn't proficient for vast channel lengths and variable channel coefficients, for example, SDR channelizer. Hence, the outline strategies proposed in [20], [21] are more appropriate for 2-D FIR and BLMS versatile channels. In this paper we investigate the likelihood of acknowledgment of square FIR channel in transpose-from arrangement so as to exploit the MCM plans and the intrinsic pipelining defer for territory productive acknowledgment of huge request FIR channels for both settled and reconfigurable applications.

The principle commitments of this paper are as per the following:

• Computational investigation of transposeshape design of FIR channel and deduction of stream chart for transpose from square FIR channel with decreased enlist unpredictability.

• Block plan for transpose-from FIR channel.

• Design of transpose-frame square channel for reconfigurable applications.

• A low-unpredictability plan strategy utilizing MCM plot for the square execution of settled FIR channels.

### **DIGITAL FILTERS**

Advanced channels are an essential piece of DSP. Indeed, their uncommon execution is one of the key reasons that DSP has turned out to be so mainstream. As specified in the presentation, channels have two uses: flag separationand reclamation. flag Flag partition is required when a flag has been with obstruction, clamor, debased or different signs. For instance, envision a gadget for estimating the electrical movement of a child's heart (EKG) while



PEER REVIEWED OPEN ACCESS INTERNATIONAL JOURNAL

#### www.ijiemr.org

still in the womb. The crude flag will probably be ruined by the breathing and heartbeat of the mother. A channel may be utilized to isolate these signs with the goal that they can be exclusively dissected. Flag rebuilding is utilized when a flag has been misshaped somehow. For instance, a sound account made with poor hardware might be separated to more readily speak to the sound as it really happened. Another precedent is the deblurring of a picture procured with an inappropriately engaged focal point, or an unsteady camera.

These issues can be assaulted with either simple or computerized channels. Which is better? Simple channels are modest, quick, and have a huge unique range in both abundancy and recurrence. Advanced channels, in examination, are limitlessly prevalent in the level of execution that can be accomplished. For instance, a low-pass advanced channel introduced in Chapter 16 has a gain of 1 +/ - 0.0002 from DC to 1000 hertz, and a gain of under 0.0002 for frequencies over 1001 hertz. The whole change happens inside just 1 hertz. Try not to expect this from an operation amp circuit! Computerized channels can accomplish a great many occasions preferred execution over simple channels. This has a sensational effect in how sifting issues are drawn nearer. With simple channels, the accentuation is on taking care of confinements of the gadgets, for example, the exactness and steadiness of the resistors and capacitors. In correlation, advanced channels are good to the point that the execution of the channel is every now and again disregarded. The accentuation movements to the constraints of the signs, and the hypothetical issues with respect to

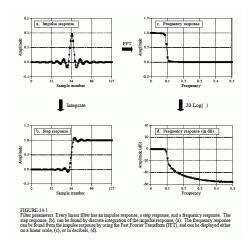
their handling. Usually in DSP to state that a channel's information and yield signals are in the time area. This is on account of signs are typically made by examining at standard interims of time. Be that as it may, this isn't the main way testing can occur. The second most normal method for testing is at break even with interims in space. For instance, envision taking synchronous readings from a variety of strain sensors mounted at one centimeter increases along the length of an airplane wing. Numerous different areas are conceivable; be that as it may, time and space are by a long shot the most widely recognized. When you see the term time space in DSP, recall that it might really allude to tests assumed control time, or it might be a general reference to any area that the examples are taken in. As appeared in Fig. 14-1, each straight channel has a drive reaction, a stage reaction and a recurrence reaction. Every one of these reactions contains finish data about the channel, yet in an alternate shape. In the event that one of the three is indicated, the other two are settled and can be specifically ascertained. Every one of the three of these portrayals are imperative, since they depict how the channel will respond under various conditions. The most clear approach to actualize an advanced channel is by convolving the info motion with the computerized channel's drive reaction. All conceivable direct channels can be made in this way. (This ought to be self-evident. On the off chance that it isn't, you likely don't have the foundation to comprehend this area on channel outline. Take a stab at checking on the past segment on DSP essentials). At the point when the drive reaction is utilized



PEER REVIEWED OPEN ACCESS INTERNATIONAL JOURNAL

#### www.ijiemr.org

along these lines, channel planners give it an extraordinary name: the channel bit. There is another likewise approach to make computerized channels, called recursion. At the point when a channel is executed by convolution, each example in the yield is ascertained by weighting the examples in the info, and including them together. Recursive channels are an expansion of this, utilizing already computed qualities from the yield, other than focuses from the info. Rather than utilizing a channel piece, recursive channels are characterized by an arrangement of recursion coefficients. This strategy will be talked about in detail in Chapter 19. Until further notice, the imperative point is that every single straight channel have a drive



reaction, regardless of whether you don't utilize it to actualize the channel. To discover the motivation reaction of a recursive channel, essentially feed in a drive, and see what turns out. The motivation reactions of recursive channels are made out of sinusoids that exponentially rot in plentifulness. On a fundamental level, this makes their motivation reactions unendingly the plentifulness long. In any case, inevitably dips under the round-off

commotion of the framework, and the rest of the examples can be disregarded. Since of this trademark, recursive channels are likewise called Infinite Impulse Response or IIR channels. In correlation, channels completed by convolution are called Finite Impulse Response or FIR channels. As you most likely are aware, the motivation reaction is the yield of a framework when the information is a drive. In this same way, the progression reaction is the yield when the information is a stage (likewise called an edge, and an edge reaction). Since the progression is the basic of the drive, the progression reaction is the vital of the motivation reaction. This gives two different ways to discover the progression reaction: (1) feed a stage waveform into the sift and see what comes through, or (2) incorporate the drive reaction. (To be numerically right: joining is utilized with constant signs, while discrete incorporation, i.e., a running aggregate, is utilized with discrete signs). The recurrence reaction can be found by DFT (utilizing taking the the FFT calculation) of the motivation reaction. This will be investigated later in this section. The recurrence reaction can be plotted on a direct vertical pivot, for example, in (c), or on a logarithmic scale (decibels), as appeared in (d). The straight scale is best at demonstrating the passband swell and move off, while the decibel scale is expected to demonstrate the stopband lessening. Try not to recall decibels? Here is a speedy audit. A bel (out of appreciation for Alexander Graham Bell) implies that the power is changed by a factor of ten. For instance, an electronic circuit that has 3 bels of enhancement creates a yield motion with 10



PEER REVIEWED OPEN ACCESS INTERNATIONAL JOURNAL

#### www.ijiemr.org

 $\times 10 \times 10 = 1000$  times the intensity of the information. A decibel (dB) is one-tenth of a bel. Along these lines, the decibel estimations of: - 20dB, - 10dB, 0dB, 10dB and 20dB, mean the power proportions: 0.01, 0.1, 1, 10, and 100, individually. As it were, each ten decibels imply that the power has changed by a factor of ten. Here's the catch: you more often than not have any desire to work with a flag's adequacy, not its capacity. For instance, envision a speaker with 20dB of gain. By definition, this implies the power in the flag has expanded by a factor of 100. Since adequacy is corresponding to the square-base of intensity, the sufficiency of the yield is 10 times the plentifulness of the information. While 20dB means a factor of 100 in control, it just means a factor of 10 in plentifulness. Each twenty decibels imply that the abundancy has changed by a factor of ten. In condition shape:

EQUATION 14-1  
Definition of decibels. Decibels are a  
way of expressing a ratio between two  
signals. Ratios of power (P, & P) use a  
different equation from ratios of  
amplitude (A<sub>1</sub> & A<sub>2</sub>). 
$$dB = 20 \log_{10} \frac{A_2}{A_1}$$

The above conditions utilize the base 10 logarithm; notwithstanding, numerous codes just give a capacity to the base e logarithm (the characteristic log, composed logex or ln x). The normal log can be use by adjusting the above conditions: dB = 4.342945  $log_e(P_2/P_1)$  and  $dB = 8.685890 loge(A_2/A_1)$ .

Since decibels are a method for communicating the proportion between two signs, they are perfect for portraying the gain of a framework, i.e., the proportion between the yield and the information flag. Be that as it may, designs likewise utilize decibels to determine the abundancy (or power) of a solitary flag, by referencing it to some standard. For instance, the term: dBV implies that the flag is being referenced to a 1 volt rms flag. In like manner, dBm demonstrates a reference flag creating 1 mW into a 600 ohms stack (around 0.78 volts rms). Advanced channels are utilized for two general purposes: (1) partition of signs that have been consolidated, and (2) rebuilding of signs that have been twisted somehow. Simple (electronic) channels can be utilized for these same undertakings; be that as it may, advanced channels can accomplish far prevalent outcomes. The most famous advanced channels are portrayed and thought about in the following seven parts. This starting part portrays the parameters you need to search for when finding out about every one of these channels.

### 2. RELATED WORK:

Naveen Shankar Naik1, Dr. Kiran Gupta, In different media transmission applications Digital Signal Processors are the key segments in exchanging the information between gadgets. The usage of FIR channel on FPGA is based regular techniques expanding the requirement for significant equipment assets, which thus raises the circuit size and brings down the framework speed. Most imperative activity performed in advanced flag handling is duplicate and Accumulation (MAC). Typically this task is acknowledged utilizing novel equipment multipliers. The calculations for total of items can be performed all the more adequately utilizing Distributed Arithmetic. This paper gives changed Distributed Arithmetic based system to figure whole of



PEER REVIEWED OPEN ACCESS INTERNATIONAL JOURNAL

#### www.ijiemr.org

items sparing considerable number of duplicate And amassing squares and this successively diminishes circuit measure. In this strategy multiplexer based structure is utilized to reuse the squares in order to lessen the required memory areas. In this method a Carry Look Ahead based viper tree is utilized to have better territory defer item. Planning of FIR channel is finished utilizing VHDL and blended utilizing Xilinx 12.2 union device and ISIM test system. The power examination is finished utilizing Xilinx X-control analyzer. The proposed structure requires about 42% less cells, 40% less LUT flip-flounder sets utilized, and furthermore 2% less power contrasted and existing structure.

Pavel Zahradnik, Miroslav Vlcek This concise presents idealize decay channel banks in view of limited band direct stage limited drive reaction (FIR) channels. They comprise of inward and horizontal FIR channels. The inward channels are ideal equiripple thin bandpass FIR channels in light of isoextremal polynomials. The inward channels are supplemented by sidelong restricted band low-and high-pass FIR channels. The idea of such isoextremal polynomials of this kind empowers adaptability in the subsequent recurrence reaction of the channel bank. The channel banks exhibited here are made under the imperative of the subsequent recurrence reaction with a steady an incentive for all frequencies.

Haichen Zhao ; Shaolu Hu ; Linhua Li ; Xiaobo Wan ,introduces a FIR channel plan strategy which uses the NLMS (Normalized Least Mean Square) versatile calculation's framework distinguishing proof capacities. With such a technique, any channels close by including FIR, IIR or even simple ones can duplicate its reactions to plan the coveted FIR channels. The FIR channel created by such strategy can have the correct adequacy and stage reactions with an objective FIR channel which has a littler or equivalent length, or acquire an abundancy reaction the same with an IIR or simple channel. Also, it can plan a FIR channel using the structures' most extreme, with a more amazing move off steepness and stopband weakening than the generally outlined FIR channel.

Dukju Ahn ; Songcheol Hong

This paper proposes a novel simple FIR low pass sifting plan. Rather than utilizing one FIR channel with vast number of coefficients, three fell FIR channels with the more modest number of coefficients are utilized. This plan is vigorous against to the coefficient blunder prompted by real creation forms. Furthermore, the decreased number of changes prompts the little chip territory. These permit the little and exact simple channel to be executed with profound submicron computerized CMOS process. This channel has a stop band dismissal of in excess of 40 dB, IIP3 of +12.5 dBm, while expending 1.2 mW control from 1.2 V control supply at examining recurrence of 36 MHz. The center chip zone is 0.23 mm2.

Devarpita Sinha ; Sanjay Kumar

Programming Defined Radio (SDR) bolsters distinctive remote guidelines in a solitary radio gadget. This should be possible by computerized flag handling. In digitized frame diverse remote models requires distinctive example rates for baseband preparing. Test rate transformation (SRC) is



PEER REVIEWED OPEN ACCESS INTERNATIONAL JOURNAL

www.ijiemr.org

required for this reason. In SRC, Comb-Integrator-Comb (CIC) channel assumes an imperative job. Multistage CIC channel gives better stopband attributes yet passband reaction break down. A FIR channel fell in arrangement with CIC channel gives wanted change band. This paper talks about essential qualities and structure of FIR channel. At that point it examines the execution of FIR channel as decimator and interpolator, poly-stage usage of FIR channel and demonstrates the reenacted reaction of CIC channel when fell with FIR channel. In conclusion, it additionally actualize CIC endeavors to channel productively in polyphase portrayal.

### M. Iwaki, R. Ishii

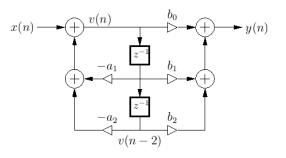
The creators expect to demonstrate that FIR advanced channels can be portrayed as parallel association of straight stage FIR computerized channels. This portrayal strategy might be appropriate to FIR computerized channel outline issues, decreasing it to direct stage FIR advanced channel plan issues.

S. Summerfield, S.M. Kershaw. M.B. Sandler

This paper thinks about a strategy for planning channels with simple I/O and inside computerized flag handling in light of sigma-delta balance and tasks performed straightforwardly on the bitstream. This has potential applications in sound frameworks. Reenactments check equal 16-bit execution of a bitstream FIR channel. The VLSI format of such channels is profoundly consistent and an assessment of a primer outline shows that bitstream sifting is a practical option in contrast to devastation taken after by PCM separating.

### 3. IMPLEMENTATION

**Structure Proposed for Fir Filter:** 



The <u>difference equation</u> for the second-order DF-II structure can be written as

$$\begin{array}{rcl} v(n) &=& x(n) - a_1 v(n-1) - a_2 v(n-2) \\ \\ y(n) &=& b_0 v(n) + b_1 v(n-1) + b_2 v(n-2) \end{array}$$

Which can be translated as a two-post channel followed in arrangement by a twozero channel. This stands out from the DF-I structure of the past area, in which the twozero FIR segment goes before the two-post recursive segment in arrangement. Since LTI channels in arrangement drive, we may turn around this requesting and actualize an all-post channel taken after by a FIR channel in arrangement. At the end of the day, the zeros may start things out, trailed by the posts, without changing the exchange work. At the point when this is done, it is anything but difficult to see that the defer components in the two channel segments contain similar numbers. Subsequently, a solitary defer line can be shared between the all-post and every one of the zero (FIR) segments. This new joined structure is called ``direct frame II" . The second-arrange case is appeared in Fig. It indicates the very same computerized channel as appeared in Fig.9.1 on account of vast accuracy numerical calculations.



PEER REVIEWED OPEN ACCESS INTERNATIONAL JOURNAL

www.ijiemr.org

In rundown, the DF-II structure has the accompanying properties:

- 1. It can be viewed as a two-post channel area taken after by a twozero channel segment.
- 2. It is sanctioned concerning delay. This happens on the grounds that defer components related with the two-shaft and two-zero segments are shared.
- 3. In settled point number-crunching, flood can happen at the postponement line input (yield of the furthest left summer in Fig), not at all like in the DF-I usage.
- 4. As with all immediate shape channel structures, the posts and zeros are touchy to round-off blunders in the  $a_i \qquad b_i$ coefficients and , particularly for high exchange work orders. Lower affectability is gotten utilizing arrangement low-arrange areas (e.g., second request), or by utilizing step

or grid channel structures

# Block Diagram for the proposed Architecture:

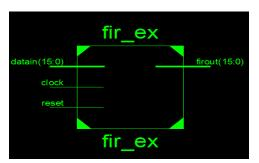


Figure: Representing RTL schematic Block diagram for the 14 tap filter design.

Here, our plan goes for low unpredictability usage of the channel where at each stage we would break down it numerical demonstrating for the channel structure.

### 4. CONCLUSION

FIR filters are widely utilized in wired, remote interchanges, video, sound handling and handheld gadgets are favored as a result of their soundness and direct stage properties. This paper exhibits a novel outline approach for an advanced FIR computerized channels from programming level to the equipment level. The primary objective is to envelop every one of the fields that are utilized in the proficient equipment acknowledgment of channels i.e. plan technique, determination of structure and the calculation to decrease the number juggling many-sided quality of FIR sifting. Hypothetical and trial result recommends that the power and region examination for the present plan would results in better and improved dormancy for the structure executed utilizing direct-frame structure approach is less complex, more hearty to withstand the quantization mistakes, minimal effort and offers preferred over other basic execution structures. Proposed enhanced channel execution utilizing a proper quantization plot brings about decreasing number juggling intricacy, territory and equipment assets. Examination uncovered that the enhanced channel execution is requiring 28% less equipment assets than the typical channel usage.

### 5. REFERENCES

[1] J. G. Proakis and D. G. Manolakis, Digital Signal Processing: Principles, Algorithms and Applications. Upper Saddle River, NJ, USA:Prentice-Hall, 1996.



PEER REVIEWED OPEN ACCESS INTERNATIONAL JOURNAL

www.ijiemr.org

[2] J. Mitola, Software Radio Architecture: Object-Oriented Approaches to Wireless Systems Engineering. New York, NY, USA: Wiley, 2000.

[3] P. K. Meher, S. Chandrasekaran, and A. Amira, "FPGA realization of FIR filters by efficient and flexible systolization using distributed arithmetic," IEEE Trans. Signal Process., vol. 56, no. 7, pp. 3009–3017,Jul. 2008.

[4] P. K. Meher, "New approach to look-uptable design and memory based realization of FIR digital filter," IEEE Trans. Circuits Syst. I, Reg. Papers, vol. 57, no. 3, pp. 592– 603, Mar. 2010.

[5] J. Park, W. Jeong, H. Mahmoodi-Meimand, Y. Wang, H. Choo, and K. Roy, "Computation sharing programmable FIR filter for low- power and high-performance applications," IEEE J. Solid State Circuits, vol. 39, no. 2, pp. 348–357, Feb. 2004.

[6] K.-H. Chen and T.-D. Chiueh, "A lowpower digit-based reconfigurable FIR filter," IEEE Trans. Circuits Syst. II, Exp. Briefs, vol. 53, no. 8, pp. 617–621, Aug. 2006.

[7] R. Mahesh and A. P. Vinod, "New reconfigurable architectures for implementing FIR filters with low complexity," IEEE Trans. Comput.-Aided Design Integr. Circuits Syst., vol. 29, no. 2, pp. 275–288, Feb. 2010.

[8] B. K. Mohanty and P. K. Meher, "A high-performance energy-efficient architecture for FIR adaptive filter based on new distributed arithmetic formulation of block LMS algorithm," IEEE Trans. Signal Process.,vol. 61, no. 4, pp. 921–932, Feb. 2013.

[9] B. K. Mohanty, P. K. Meher, S. Al-Maadeed, and A. Amira, "Memory footprint reduction for power-efficient realization of 2-D finiteimpulse response filters," IEEE Trans. Circuits Syst. I, Reg. Papers, vol. 61, no. 1,pp. 120–133, Jan. 2014.

[10] S. Y. Park and P. K. Meher, "Efficient FPGA and ASIC realizations of a DA-based reconfigurable FIR digital filter," IEEE Trans. Circuits Syst. II, Exp. Briefs, vol. 61, no. 7, pp. 511–515, Jul. 2014.