

A Peer Revieved Open Access International Journal

www.ijiemr.org

COPY RIGHT





2018IJIEMR. Personal use of this material is permitted. Permission from IJIEMR must

be obtained for all other uses, in any current or future media, including reprinting/republishing this material for advertising or promotional purposes, creating new collective works, for resale or redistribution to servers or lists, or reuse of any copyrighted component of this work in other works. No Reprint should be done to this paper, all copy right is authenticated to Paper Authors

IJIEMR Transactions, online available on 10th Dec 2018. Link

:http://www.ijiemr.org/downloads.php?vol=Volume-07&issue=ISSUE-13

Title: FORWARD SECTION METHOD FOR CLASSIFICATION OF HIGH DIMENSIONAL DATA

Volume 07, Issue 13, Pages: 85-90.

Paper Authors

MS. M.L.KATYA, MR. NAGARJUNA REDDY

D.V. R COLLEGE OF ENGINEERING AND TECHNOLOGY(T.S), INDIA





USE THIS BARCODE TO ACCESS YOUR ONLINE PAPER

To Secure Your Paper As Per UGC Guidelines We Are Providing A Electronic

Bar Code



PEER REVIEWED OPEN ACCESS INTERNATIONAL JOURNAL

www.ijiemr.org

FORWARD SECTION METHOD FOR CLASSIFICATION OF HIGH DIMENSIONAL DATA

¹MS. M.L.KATYA, ²MR. NAGARJUNA REDDY_{M.TECH.(P.HD)}

¹PG Scholar, Dept of CSE, D.V. R COLLEGE OF ENGINEERING AND TECHNOLOGY(T.S),INDIA ²Associate Professor, Department of CSE, D.V. R COLLEGE OF ENGINEERING AND TECHNOLOGY, (T.S),INDIA

¹kathyavyas@gmail.com, ²anr304@gmail.com.

ABSTRACT:Portrayal issues in excessive dimensional information with couple of observations are winding up more run of the mill especially in microarray data. In the midst of the latest two decades, groups of beneficial course of action models and feature decision figurings have been proposed for higher gauge exactnesses. Regardless, the delayed consequence of a FS count in light of the figure exactness will be unstable over the assortments in the planning set, especially in unreasonable dimensional info. This paper invents another evaluation measure Q-estimation that joins the soundness of the captures incorporate subset despite the figure precision. By then, we propose the Booster of a FS figuring that lifts the estimation of the Q-measurement of the computation associated. Test examinations in light of designed data and 14 microarray educational lists show that Booster underpins the estimation of the Q-estimation and the desire accuracy of the count associated aside from if the instructive gathering is typically difficult to anticipate with the given figuring.

Keywords: feature selection, pattern recognition, machine learning, computational paralinguistics

IINTRODUCTION

The nearness of high dimensional information is ending up more common in different objective applications, for example, data mining, deep learning and microarray quality verbalization information examination. Basic straightforwardly accessible microarray information has a monstrous number of highlights with minimal model measure and the scope of the highlights considered in microarray information examination is making. The quantifiable get-together of the information

with enormous number of highlights and minimal point of reference measure (under analyzed issue) shows a trademark test]. A striking outcome has been discovered that the reasonable and obvious Fisher arrange discriminant examination can be as poor as sporadic evaluating as the measure of highlights gets more noteworthy. As was spoken to in the first majority of the highlights of high dimensional microarray information are unessential to the objective fragment and the level of relevant highlights or the level of up-controlled or down composed attributes separated and fitting



PEER REVIEWED OPEN ACCESS INTERNATIONAL JOURNAL

www.ijiemr.org

ordinary tissues is just 2% _ 5%. Finding applicable highlights disentangles learning technique and manufactures want precision. The finding, in any case, ought to be generally beneficial to the varieties in arranging information, particularly in biomedical examination, since zone experts will contribute critical time and attempts on this little strategy of picked highlights.

Previous studies

There have been heaps of asks about on the FS in the midst of the latest two decades and the investigation continues being so far one of the fascinating issues in machine learning district One as often as possible used technique is to first discretize the perpetual features in the preprocessing step and use regular information MI to pick imperative features This is a light of the fact that finding vital features in perspective of the discretized MI is by and large clear while finding appropriate features particularly from a huge number of the features with constant characteristics using the importance is huge essentialness a forcing undertaking Strategies used in the issues of quantifiable variable assurance for instance forward decision in invert end and their mix will be used for FS A vast part of the productive FS computations in high dimensional issues have utilized forward assurance system vet not considered backward end methodology since it is unfeasible to execute backward transfer process with goliath number of features A bona fide intrinsic issue with forward assurance is regardless a flip in the decision of the hidden component may incite an absolutely one of a kind component subset and in this manner the relentlessness of the picked feature set will be low and in spite of the way that the decision may yield high precision This is called as the robustness issue in FS The investigation here is decently another field and figuring a gainful system to procure an all the more consistent component subset with high precision is a trying district of research

II SYSTEM ANALYSIS EXISTING SYSTEM

- One a significant part of the time utilized strategy is to first discretize the predictable highlights in the preprocessing step and utilize shared data (MI) to pick essential highlights. This is on the grounds that discovering material highlights in light of the discretized MI is tolerably clear while finding proper highlights especially from a titanic number of the highlights with unfaltering attributes utilizing the significance of congruity is a critical constraining endeavor.
- Several considers in context of resampling framework have been done to make obvious instructive gatherings for depiction issue and a piece of the examinations use resampling on the segment space.
- The motivations driving every single one of these examinations are on the figure accuracy of depiction without thought on the nature of the picked join subset.

PROPOSED SYSTEM

- This paper introduced Q-estimation to review the execution of a FS figuring with a classifier. This is a cross breed degree of the measure accuracy of the classifier and the quality of the picked highlights.
- The essential thought of Booster is to get two or three informational records from



PEER REVIEWED OPEN ACCESS INTERNATIONAL JOURNAL

www.ijiemr.org

unprecedented instructive document by resampling on test space. By then FS check is related with each of these resampled enlightening documents to increase grouped part subsets. The relationship of these picked subsets will be the part subset gotten by the Booster of FS estimation.

III IMPLEMENTATION

Administrator

In this section administrator needs to login with substantial username and secret key After login fruitful he can do a few activities for example see all client their points of interest and approve them include archive and its subtle elements include picture and its subtle elements View all transferred pictures with rank see all transferred reports with rank View clients look history with time deferral and precision of records and pictures seek see time postpone results outline of pictures and archives with relating watchword see reports and pictures rank in graph see pictures and archives exactness in diagram with comparing catchphrase

Client

In this module there are n quantities of clients are available Client should enroll before doing a few tasks After enrollment effective he can login by utilizing legitimate client name and secret key Login fruitful he will do a few tasks like view profile points of interest seek pictures and records by content watchword and show results with look time postponement and information arrangement archives and pictures in isolated with its relating size request by high size to low size and show accuracy no of inquiry recovered/add up to doc or images *100 view all pursuit history with time delay

IV SYSTEM DESIGN

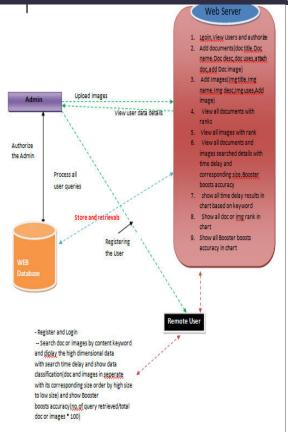


Figure 1: System Architecture

DATA FLOW DIAGRAM:

The DFD is also called as air take design. It is a reasonable graphical formalism that can be utilized to address a structure the degree that information to the framework, particular managing completed on this information, and the yield information is made by this structure. The information stream graph is a among the most demonstrating contraptions. It is utilized to exhibit the structure parts. These sections are the framework system, the information utilized by the procedure, an outer substance that accomplices with the structure and the data streams in the structure.

DFD shows how the data experiences the structure and how it is adjusted by a development of changes. It is a graphical technique that portrays data stream and the



PEER REVIEWED OPEN ACCESS INTERNATIONAL JOURNAL

www.ijiemr.org

movements that are related as information moves from responsibility to yield. DFD is for the most part called bubble plot. A DFD can be utilized to address a framework at any level of discussion. DFD might be dispersed into levels that location broadening data stream and accommodating point of interest.

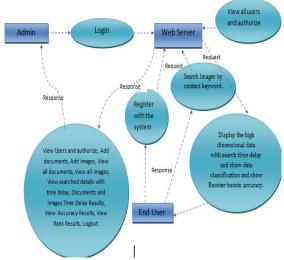


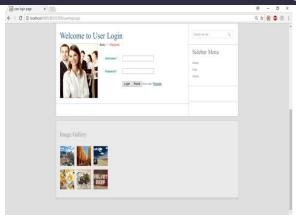
Figure 2: Data Flow Diagram

V RESULTS

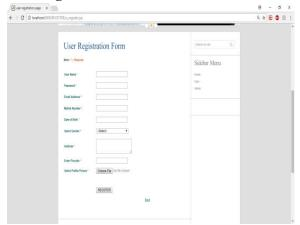
Admin page:



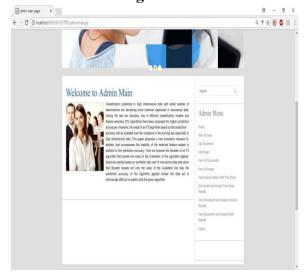
Welcome to user login:



User registration form:



Welcome admin login:

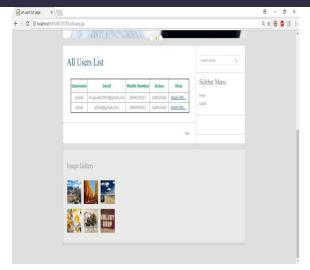


All user list:



PEER REVIEWED OPEN ACCESS INTERNATIONAL JOURNAL

www.ijiemr.org



All images:



All documents:



VI CONCLUSION

This research introduced a concept Qmeasurement that assesses the processing a FS calculation. Q-measurement accounts both for the security of chose highlight subset and the expectation exactness. The paper proposed Booster to support the evaluation of a current FS calculation. Experimentation with manufactured information and 14 microarray informational demonstrated indexes has that the recommended enhances Booster the exactness and the Oexpectation measurement of the three surely understood FS calculations: FAST, FCBF, and m RMR. Likewise we have noticed that arrangement strategies connected to Booster don't have much effect on expectation precision and Q-measurement. Particularly, the execution of m RMR-Booster was appeared to be exceptional both in the enhancements of expectation exactness and Q-measurement. It was seen that if a FS calculation is proficient yet couldn't get elite in the exactness or the Q-measurement for some particular information, Booster of the FS calculation will help the execution. In any case, if a FS calculation itself isn't effective, Booster will most likely be unable to get elite. The process of Booster relies upon the execution of the FS calculation connected. On the off chance that Booster does not give superior, it suggests two potential outcomes: the informational index is naturally hard to anticipate or the FS calculation connected isn't effective with the particular informational collection. Subsequently, Booster can likewise be utilized as a foundation to assess the execution of a FS calculation or to assess the



PEER REVIEWED OPEN ACCESS INTERNATIONAL JOURNAL

www.ijiemr.org

trouble of an informational index for characterization.

VII REFERENCES

- [1] Saeys, Y, Inza, I & Larrañaga, P 2007, "A review of feature selection techniques in bioinformatics. Bioinformatics", vol. 23, no. 19, pp.2507-2517
- [2] Bolón-Canedo, V, Sánchez-Maroño, N & AlonsoBetanzos, A, 2013, "A review of feature selection methods on synthetic data", Knowledge and information systems, vol. 34, no.3, pp.483-519.
- [3] Hall, MA 1999, Correlation-based feature selection for machine learning, Ph.D. thesis, The University of Waikato, NewZealand.
- [4] Liu, H & Setiono, R 1996, "A probabilistic approach to feature selection-a filter solution", Proceedings of Eighteenth International Conference on Machine Learning, Italy, pp. 319-327.
- [5] Lisnianski, A, Frenkel, I & Ding, Y, 2010, "Multi-state system reliability analysis and optimization for engineers and industrial managers", Springer, New York.
- [6] Lin, S.W, Tseng, TY, Chou, SY & Chen, SC 2008, "A simulated-annealing-based approach for simultaneous parameter optimization and feature selection of backpropagation networks", Expert Systems with Applications, vol. 34, no.2, pp.1491-1499.
- [7] Meiri, R & Zahavi, J 2006, "Using simulated annealing to optimize the feature selection problem in marketing applications", European Journal of Operational Research, vol.171, no.3, pp.842-858.

[8] Zhang, H & Sun, G 2002, "Feature selection using tabu search method", Pattern recognition, vol. 35, no.3, pp.701-711.

AUTHORS



Mr. NAGARJUNA REDDY, B.Tech (CSE) M.Tech (CSE) is having 14+ years of relevant work experience in Academics, Teaching, and Controller of Examinations. At present, he is working as an Associate Professor, In-charge of M.Tech CSE Dept, engineering D.V.R college of technology(T.S),INDIA, and utilizing his teaching skills, knowledge, experience and talent to achieve the goals and objectives of the Engineering College in the fullest perspective. He has attended seminars and workshops. He has also guided 25 post graduate students. His areas of interest Data Mining. Warehousing. Data Network security. Data Structures through C Language & Cloud Computing.



Ms . **M.L.KATYA**, PG scholar Dept of CSE, D.V.R college of engineering and technology(T.S),INDIA.



PEER REVIEWED OPEN ACCESS INTERNATIONAL JOURNAL

www.ijiemr.org