

A Peer Revieved Open Access International Journal

www.ijiemr.org

COPY RIGHT





2018IJIEMR. Personal use of this material is permitted. Permission from IJIEMR must

be obtained for all other uses, in any current or future media, including reprinting/republishing this material for advertising or promotional purposes, creating new collective works, for resale or redistribution to servers or lists, or reuse of any copyrighted component of this work in other works. No Reprint should be done to this paper, all copy right is authenticated to Paper Authors

IJIEMR Transactions, online available on 29^h Nov 2018. Link

:http://www.ijiemr.org/downloads.php?vol=Volume-07&issue=ISSUE-12

Title: EXPERIMENT STUDY ON THERMAL TRANSPORT PHENOMENON OF NANOFLUIDS AS WORKING FLUIDS IN HEAT EXCHANGER

Volume 07, Issue 12, Pages: 573-579.

Paper Authors

MR. MOHSIN KHAN, MR. KONDALA RAO

Farah Institute Of Technology(TS),INDIA





USE THIS BARCODE TO ACCESS YOUR ONLINE PAPER

To Secure Your Paper As Per UGC Guidelines We Are Providing A Electronic

Bar Code



PEER REVIEWED OPEN ACCESS INTERNATIONAL JOURNAL

www.ijiemr.org

EXPERIMENT STUDY ON THERMAL TRANSPORT PHENOMENON OF NANOFLUIDS AS WORKING FLUIDS IN HEAT EXCHANGER

¹MR. MOHSIN KHAN, ²MR. KONDALA RAO_(P.HD)

¹PG Scholors Dept of Mechanical, Farah institute of technology(T.S),INDIA, ²Assistant Professor, Head of the Department of Mechanical, Farah Institute Of Technology(TS),INDIA. ¹mohsinkhan08472@gmail.com, ²mech.hodvvit@gmail.com

ABSTRACT: The Marnoch warm temperature engine (MHE) is a brand new shape of electricity generation device this is below studies and improvement at the University of Ontario Institute of Technology. In this thesis, the temporary warm temperature transfer behaviour of the deliver warm temperature exchanger of the Marnoch warmth engine is studied, and its operation for laminar and turbulent flows is modelled. In this thesis, super nano fluids combined with base fluid water are analyzed for their normal overall performance in the warm temperature exchanger. The nano fluids are magnesium oxide for 5 volume fractions 0.25, 0.35, zero. Forty five, 0. Fifty 5 and zero. Sixty five Theoretical calculations are achieved determine the houses for nano fluids and people homes are used as inputs for assessment. 3d model of the warmth exchanger is finished in creo parametric software software. Cfd evaluation is achieved at the shell and tube warmth exchanger for all nano fluids and amount fraction and thermal evaluation is performed in ansys for two substances aluminum and copper.

Keywords: Nanofluids, nanoparticle, convective heat, transferNusselt number, zeta-potential

I INTRODUCTION

Heat exchangers are one of the usually used device in the way industries. Heat Exchangers are used to update warm temperature amongst method streams. One can recognize their utilization that any method which include cooling, heating, condensation, boiling or evaporation should require a warmth exchanger for the ones motive. Process fluids, usually are heated or cooled in advance than the approach or undergo a segment alternate. Different heat exchangers are named in keeping with their software program. For example, warmth exchangers getting used to condense are

known as condensers, further warmth exchanger for boiling capabilities are known boilers. Performance and performance of heat exchangers measured through the amount of heat transfer the use of least area of warmth transfer and pressure drop. A better presentation of its normal general average overall performance is completed via the use of calculating over all warmth switch coefficient. Pressure drop and vicinity required for a brilliant quantity of warmth switch, gives an perception about the capital rate and strength requirements (Running



PEER REVIEWED OPEN ACCESS INTERNATIONAL JOURNAL

www.ijiemr.org

charge) of a warm temperature exchanger. Usually, there is lots of literature and theories to format a warm temperature exchanger constant with the requirements.

Heat exchangers are of types:-Where each media among which warmth is exchanged are in direct contact with each different is Direct touch warm temperature exchanger, Where each media are separated through the use of the use of way of a wall thru which warmth is transferred sincerely so they in no manner aggregate, Indirect touch warm temperature exchanger.

TUBULAR HEAT EXCHANGERS

A tubular warm temperature exchanger can every encompass a smaller-diameter tube set up inner a bigger diameter tube ("doublepipe exchanger", see Figure 1) or, extra normally, a tube bundle deal inner a shell ("shell-and-tube exchanger", see Figure 1.1). Thus, warm temperature transfer surfaces are plain or higher tubes. Additionally, shell-and-tube heat exchangers can contain multiplepass tube bundles, i.E., for double-skip we've got got had been given a package deal deal of U-tubes, for triple-bypass the tubes inside the bundle instances, and plenty of others. Multiple-bypass shells are common as nicely. Baffles, every segmental or doughnut and disc ones, present inside the shell direct fluid go along with the waft in shell-aspect, useful resource the tubes, and restriction viable tube vibrations.



Figure 1: Countercurrent double-pipe heat exchanger

Plate Heat Exchangers

In plate warmness exchangers fluids go with the glide alternately among stacked easy or pass-corrugatedPlates that may be sealed and held collectively in particular strategies. Either gasket are locatedNear the plate edges as tested in Figure .Three and the stack is held collectively thru way of a frame orThe plates are brazed or welded for this reason forming a unmarried element. Spiral warm temperature exchangers (seeFigure being fundamentally same, commonly encompass simplest coiled plates.

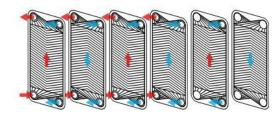


Figure 2 : Gasketed plates; drift commands of heat and cold fluids are marked through arrows.

II. LITERATURE SURVEY

L. B. Mapa , Sana Mazhar.," warm temperature switch in mini warm temperature exchanger the use of nanofluids", January 2005

Nanotechnology is involved with materials and systems whose systems and additives exhibit novel and extensively superior physical, chemical, and natural houses, phenomena, and strategies due to nanoscale duration. Workforce their development is crucial to gain advantages of nanotechnology improvement together with generation transfer. The emphasis want to be on hands-on educational critiques thru manner of the use growing nano-tech laboratory demonstration experiments that could be adaptable and integrated into gift courses in



PEER REVIEWED OPEN ACCESS INTERNATIONAL JOURNAL

www.ijiemr.org

engineering and engineering generation. This paper describes a layout which have emerge as superior at Purdue University Calumet to demonstrate heat transfer the use of nano fluids in a mini warm temperature exchanger the use of commercially to be had Theoretical warm temperature transfer prices have been calculated using modern-day-day relationships literature for classic fluids and nano fluids. Experiments were executed to determine the real warmth switch expenses underneath operational conditions the usage nanofluids and the warmth transfer enhancement determined in assessment to fluids without nanoparticles.

Ashish kadam, atul padalkar and s. Martínez-ballester "experimental take a look at on thermal shipping phenomenon of nanofluids as strolling fluid in warmness exchanger" march 2014

This paper dreams to have a take a look at the convective warmth switch conduct of suspensions of nanoparticles aqueous flowing through a horizontal tube heated beneath constant warmth flux state of affairs. Consideration is given to the outcomes of particle attention and Reynolds quantity on warm temperature switch enhancement and the opportunity nanofluids due to the truth the jogging fluid in severa warm temperature exchangers. It is located that (i) large enhancement of heat switch common overall performance due to suspension of nanoparticles inside the round tube go together with the go with the waft is placed in evaluation with natural water because of the fact the running fluid, (ii) enhancement is intensified with an boom within the Reynolds range and

nanoparticles consciousness, and (iii) outstanding amplification of heat transfer performance isn't attributed in easy terms to the enhancement of thermal conductivity because of suspension of nanoparticles.

III SOFTWARE USES INTRODUCTION TO CAD

Computer-aided format (CAD) is the usage of pc structures (or workstations) to useful resource inside the creation, exchange, assessment, or optimization of a layout. CAD software program application is used to increase the productivity of the fashion designer, decorate the excellent of layout, communications decorate documentation, and to create a database for production. CAD output is regularly inside the form of digital documents for print, machining, or certainly one of a kind production operations. The time period CADD (for Computer Aided Design and Drafting) is likewise used.

INTRODUCTION TO CREO

CREO is a one of the global's principal excessive-give CAD/CAM/CAE up software program software software software program applications. **CREO** (Computer Aided Three dimensional Interactive Application) is a multi-platform PLM/CAD/CAM/CAE business software software program software software software suite superior via Dassault Systems advertised worldwide-vast and IBM.CREO is written in the programming language. CREO offers open improvement form via using interfaces, which may be used to customize or growth packages. The software application software program software program programming interfaces supported Visual Basic and C++



PEER REVIEWED OPEN ACCESS INTERNATIONAL JOURNAL

www.ijiemr.org

programming languages. Commonly known 3-D Product Lifecycle Management (PLM) software software software application suite, CREO enables multiple tiers of product improvement. The degrees range from conceptualization, thru format production (CAD) and (CAM), assessment (CAE). Each workbench of CREO V5 refers an each level of product improvement for specific merchandise. CREO V5 functions a parametric strong/ground-based definitely totally package deal deal which makes use of NURBS because the middle floor instance and has severa workbenches that provide KBE (Knowledge Based Engineering) aid.

The Different Modules in CREO

- Sketcher
- Part Design
- Assembly Design
- Drafting
- Sheet metal

3D MODEL OF HEAT EXCHANGER

Tube outer dia. = 23 mm

Tube inner dia. = 20 mm

Number of tube = 9

Shell inner dia. = 136 mm

Shell outer dia. = 142 mm

Number of baffles = 5

Diameter of baffles = 136 mm

Distance between baffles B = 300 mm



fig 3: 3d Model Of Heat Exchanger

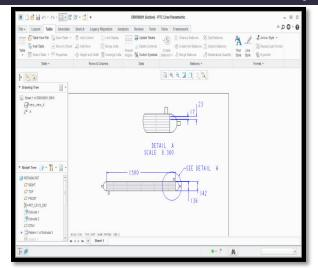


Fig 4: 2d Model Of Heat Exchange

INTRODUCTION TO ANSYS

ANSYS is famous-cause finite detail evaluation (FEA) software program software software software program package deal deal deal. Finite Element Analysis is a numerical method of deconstructing a complex system into very small portions (of purchaser-one in every of a type period) referred to as elements. The software program implements equations that govern the behaviour of these factors and solves all; growing comprehensive they a clarification of approaches the tool acts as an entire. These effects then can be supplied in tabulated, or graphical bureaucracy. This shape of evaluation is commonly used for the layout and optimization of a device an extended way too complicated to analyze via the usage of manner of hand. Systems that may fit into this elegance are complicated because of their geometry, scale.

INTRODUCTION TO CFD

Computational fluid dynamics, typically abbreviated as CFD, is a department of fluid mechanics that makes use of numerical strategies and algorithms to treatment and



PEER REVIEWED OPEN ACCESS INTERNATIONAL JOURNAL

www.ijiemr.org


examine problems that consist of fluid flows. Computers are used to perform the calculations required to simulate interplay of beverages and gases with surfaces defined with the useful resource of boundary conditions. With excessive-tempo supercomputers, higher answers can be completed. Ongoing research vields software program program software program that improves the accuracy and tempo of complex simulation eventualities together with transonic or turbulent flows. Initial experimental validation of such software software program software program is finished the use of a wind tunnel with the very last validation coming in entire-scale trying out, e.G. Flight exams. e, or governing equations.

IV SYSTEM ANALYSIS

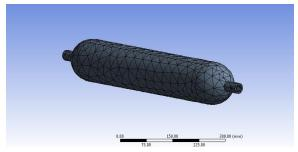
THERMAL ANALYSIS OF SHELL AND TUBE HEAT EXCHANGERMATERIALS-ALUMINUM ALLOY, COPPER ALLOY

Open work bench 14.5>select **steady state thermal** in analysis systems>select geometry>right click on the geometry>import geometry>select **IGES** file>open

IMPORTED MODEL




MESHED MODEL



BOUNDARY CONDITIONS

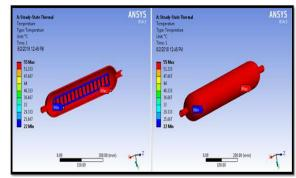
 $T_1 = 55C T2 - 25C$

Select steady state thermal >right click>insert>select convection> enter film coefficient (from CFD analysis



Select >right steady state thermal click>insert>select heat flux Select steady state thermal >right click>solve Solution>right click on solution>insert>select temperature

MATERIAL-ALUMINUM ALLOY TEMPERATURE

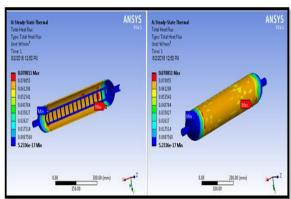




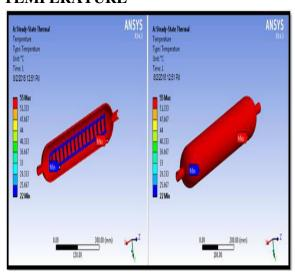
PEER REVIEWED OPEN ACCESS INTERNATIONAL JOURNAL

www.ijiemr.org

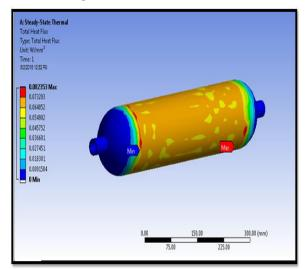
HEAT FLUX



MATERIAL-COPPER TEMPERATURE



HEAT FLUX



V RESULTS

CFD results

Fluid	Pressure	Velocity	Heat transfer	Mass flow	Heat transfer
	(pa)	(m/s)	co-effient	rate(kg/s)	rate(w)
			(w/mm2)		
Water	1888796.58	2.42	312	100.01	114868
Mg(0.25)	2.2125+06	2.48	349	108.35	1312058
Mg(0.35)	1.47e+07	2.46	456	130.489	12872431
Mg(0.45)	1.38e+05	2.47	600	152.61	12643921
Mg(0.55)	4.11e+05	2.45	815	174.74	12376302
Mg(0.65)	1.26e+07	2.49	972	173.652	280116504

THERMAL ANALYSIS

Material	Temperature	Heat
	(°C)	flux(W/m²)
Aluminum	55	0.078811
Copper	55	0.082353

VI CONCLUSION

In this thesis, precise nano fluids combined with base fluid water are analyzed for their commonplace overall performance within the shell and tube warmness exchanger. The magnesium nano fluids are oxide zero.25,0.35,zero.Forty 5,0.Fifty five and zero.Sixty 5 Theoretical calculations are performed decide the residences for NANO fluids and those houses are used as inputs for assessment.3-D version of the e heat exchanger is completed in CREO parametric software program. CFD evaluation is finished in ANSYS software program By looking on software. the CFD assessment the warm temperature transfer rate will boom for magnesium oxide at extent fraction 0.Sixty five while look at with aluminum oxide and water.



PEER REVIEWED OPEN ACCESS INTERNATIONAL JOURNAL

www.ijiemr.org

VII REFERENCES

- 1. A.O. Adelaja, S. J. Ojolo and M. G. Sobamowo, "Computer Aided Analysis of Thermal and Mechanical Design of Shell and Tube Heat Exchangers", Advanced Materials Vol. 367 (2012) pp 731-737 © (2012) Trans Tech Publications, Switzerland.
- 2. Yusuf Ali Kara, Ozbilen Guraras, "A laptop application for designing of Shell and tube warmness exchanger", Applied Thermal Engineering 24(2004) 1797–1805
- 3. Rajagapal THUNDIL KARUPPA RAJ and Srikanth GANNE, "Shell aspect numerical analysis of a shell and tube warmth exchanger considering the effects of baffle inclination perspective on fluid drift", Thundil Karuppa Raj, R., et al: Shell Side Numerical Analysis of a Shell and Tube Heat Exchanger ,THERMAL SCIENCE: Year 2012, Vol. 16, No. 4, pp. 1165-1174.
- 4. S. Noie Baghban, M. Moghiman and E. Salehi, "Thermal evaluation of shell-side glide of shell-and tube warmth exchanger

the use of experimental and theoretical strategies" (Received: October 1, 1998 - Accepted in Revised Form: June three, 1999).

- 5. A.GopiChand, Prof.A.V.N.L.Sharma, G.Vijay Kumar, A.Srividya, "Thermal analysis of shell and tube heat exchanger the use of mat lab and floefd software", Volume: 1 Issue: three 276 –281, ISSN: 2319 –1163.
- 6. Hari Haran, Ravindra Reddy and Sreehari, "Thermal Analysis of Shell and Tube Heat ExChanger Using C and Ansys", International Journal of Computer Trends and Technology (IJCTT) —extent four Issue 7—July 2013.
- 7. Donald Q.Kern. 1965. Process Heat switch (23rdprinting 1986). McGraw-Hill corporations.ISBN 0-07-Y85353-three. Eight. Richard C. Byrne Secretary. 1968. Tubular Exchanger Manufacturers Association, INC. (8th Edition). 25 North

Tarrytown, New York 10591.

Broadway

AUTHORS



Mr.Kondala Rao(P.hd), having 4+ years of relevant work experience in Academics, Teaching, and Controller of Examinations. At present, he is working as an Assistant Professor, Head of the Department of Mechanical, Farah Institute Of Technology(TS),INDIA,and utilizing his teaching skills, knowledge, experience and talent to achieve the goals and objectives of

the Engineering College in the fullest perspective. He has attended seminars and workshops. He has also guided 25 post graduate students.

Mr.Mohsin Khan, PG

Scholar, Dept of Mechanical, Farah Institute Of Technology(TS),INDIA. Btech completed in KBN college of Engineering.



PEER REVIEWED OPEN ACCESS INTERNATIONAL JOURNAL

www.ijiemr.org