

A Peer Revieved Open Access International Journal

www.ijiemr.org

### COPY RIGHT



**2018 IJIEMR**.Personal use of this material is permitted. Permission from IJIEMR must be obtained for all other uses, in any current or future media, including reprinting/republishing this material for advertising or promotional purposes, creating new collective works, for resale or redistribution to servers or lists, or reuse of any copyrighted component of this work in other works. No Reprint should be done to this paper, all copy right is authenticated to Paper Authors IJIEMR Transactions, online available on 28<sup>th</sup> Oct 2018. Link

:http://www.ijiemr.org/downloads.php?vol=Volume-07&issue=ISSUE-11

Title: A STUDY ON PROPERTIES OF HYBRID FIBER REINFORCED SELF COMPACTING CONCRETE

Volume 07, Issue 11, Pages: 60–68. Paper Authors

### A.ASWINI CHAKRA, K.KAVITHA





USE THIS BARCODE TO ACCESS YOUR ONLINE PAPER

To Secure Your Paper As Per UGC Guidelines We Are Providing A Electronic Bar Code



PEER REVIEWED OPEN ACCESS INTERNATIONAL JOURNAL

www.ijiemr.org

### A STUDY ON PROPERTIES OF HYBRID FIBER REINFORCED SELF COMPACTING CONCRETE

### <sup>1</sup>A.ASWINI CHAKRA <sup>2</sup> K.KAVITHA

<sup>1</sup> M.Tech Student, <sup>2</sup> Assistant Professor

**ABSTRACT:** SCC spreads homogenously due to its own weight, without any additional compaction energy and does not entrap air. The main characteristics of SCC in the fresh state are filling ability, passing ability and segregation resistance. Fibers have been produced with a wide range of materials, shapes and characteristics. They improve the performance (strength and toughness) of brittle cement-based materials by bridging cracks; transmitting stress across a crack and counteracting the crack growth. Fibers are added in SCC to get increased performance mainly in flexure, impact and also in compressive strength. Fibers can affect the flow ability and passing ability through congested reinforcement, which are main aspects when SCC is considered. It is proposed to study the flow and strength properties of the Fiber reinforced self compacting concrete and hybrid fiber reinforced self compacting concrete in comparison with control self compacting concrete. The steel fibers used in this study are crimped steel fibers of size 0.45mm diameter x 12.5mm length (aspect ratio 27.7) and carbon fibers of size 0.2mm diameter x 12 mm length (aspect ratio 60) are added to the SCC mix at various percentages by weight of cement i.e 3%,4% and 5%. Mixes are designated as SCC, SCC3S, SCC4S, SCC5S, SCC3S1C, SCC4S1C, SCC5S1C. Results show that the flow properties are adversely affected. Beyond 4% addition of steel fibers FRSCC mix failed to achieve L-box blocking ratio acceptance limits. 1% carbon fibers added in addition to the above mentioned steel fiber percentages. Mixes are designated as SCC3S1C, SCC3S1C, and SCC5S1C.Compressive strength, Split tensile strength, Flexural strength of all the fiber reinforced SCC mixes is increased compared to control mix SCC0.

Keywords: Self compacting concrete (SCC), Crimped steel fibers, Carbon fibers.

#### **I. INTRODUCTION**

Self-compacting concrete was originally developed in Japan and Europe. It is a concrete that is able to flow and fill every part of the corner of the formwork, even in the presence of dense reinforcement, purely by means of own weight and without the need of for any vibration or other type of compaction.As compared to conventional concrete the benefits of SCC comprising more strength like non SCC, may be higher due to better compaction, similar tensile strength like non SCC, modulus of elasticity may be slightly lower because of higher paste, slightly higher creep due to paste, shrinkage as normal concrete, better bond strength, fire resistance similar as non SCC, durability better for better surface concrete."Selfcompacting concrete (SCC) is an innovative concrete that does not require vibration for placing and compaction. It is able to flow under its own weight,



PEER REVIEWED OPEN ACCESS INTERNATIONAL JOURNAL

www.ijiemr.org

completely filling formwork and achieving full compaction, even in the presence of congested reinforcement."

### II.OBJECTIVE AND METHODOLOGY

The main objective of this project is to study the properties of hybrid fiber reinforced self compacting concrete .These properties includes flow and strength properties of hybrid fiber reinforced self compacting concrete.

The flow properties includes

- Filling ability.(V-Funnel)
- Passing ability.(L-Box)
- Resistance to segregation.(Flow table)

The strength properties includes

- Compressive strength.
- Split tensile strength.
- Flexural strength.

### Methodology

Self compacting concrete mix of M30 grade is adopted from past researchers .The fiber reinforced self compacting concrete and hybrid fiber reinforced self compacting concrete mixes are obtained by adding fibers to SCC mix. Flow properties are studied through

- Flow table test
- V-Funnel test
- L-Box test

Strength properties are studied through

- Compressive strength of cube specimens of size 150mm x 150mm x 150mm.
- Split tensile strength of cylinder specimens of size 150mm dia x 300mm height.

Flexural strength of beam specimens of size 150mm x 150mm x 700mm.

#### **IV.MATERIALS**

In this project materials like cement, Fly ash, river sand, Coarse Aggregates (CA), Super plasticizer(SP) and water steel fibers carbon fibers are used in this study.

#### **CEMENT:**

The cement used in all mixtures was commercially available Ordinary Portland cement (OPC) of 53 grade manufactured by KCP company confirming to IS: 12269 was used in this study. The specific gravity and normal consistency of the cement was 3.15 and 33%. The initial and final setting times were found as 105 minutes and 360 minutes respectively.

### FLY ASH:

Fly ash obtained from Vijayawada thermal power plant (VTPS), Vijayawada, Andhra Pradesh, India was used in this study. Its chemical admixture is given in Table .The fly ash had a relatively low specific gravity and fineness modulus of 1.975 and 1.195 respectively.

Table:1 Constituents of Fly Ash

S.No	Property	Formula	%		
			content		
1.	Silicon	SiO <sub>2</sub>	59.04		
	Dioxide				
2.	Aluminium	Al <sub>2</sub> O <sub>3</sub>	34.08		
	Oxide				
3.	Iron Oxide	Fe <sub>2</sub> O <sub>3</sub>	2.0		
4.	Lime	CaO	0.22		
5.	Sulphur	SO <sub>3</sub>	0.05		
	Trioxide				
6.	Magnesium	MgO	0.43		
	Oxide				
7.	Alakalies	Na <sub>2</sub> O	0.5		
8.	Alakalies	K <sub>2</sub> O	0.76		
9.	Loss of	LOI	0.63		
	ignition				
SAND:					

The sand used in this research for preparation of normal concrete is natural



PEER REVIEWED OPEN ACCESS INTERNATIONAL JOURNAL

www.ijiemr.org

river sand conforming to grading zone-II as per **IS: 383-1970** with specific gravity 2.62 and having fineness modulus as 2.72. The maximum size of FA is taken to be 4.75 mm. The testing of sand is done as per **IS: 2386 – 1963**. The sieve analysis results are shown in below

#### Table2: Fineness modulus of fine

aggregate

I.S.	Weight		Cum	%	Remar
sieve	of		ulativ	of	ks
size	aggreg	Cumul	е %	pass	
	ate	ative	of	ing	
	retaine	weight	weigh		
	d in	retaine	t		
	gms	d in	retain		
		gms	ed		
	0	0	0	100	
10 mm					
4.75 mm	2	2	0.2	99.8	
	5	7	0.7	99.3	Zone-
2.36 mm					III
1.18 mm	152	159	15.9	84.1	
600 µ	169	328	32.8	67.2	
300 µ	548	876	87.6	12.4	
150 µ	115.0	991	99.1	0.9	
<150 μ	9	1000	100	0	

Weight of aggregate sample taken =1000g Fineness modulus of fine aggregate=298.75/100 = 2.98

#### **COARSE AGGREGATE (CA)**

Locally available 10mm angular crushed stone aggregate is used in this study. Aggregate blocking must be avoided as SCC flows through the reinforcement and the L-box test is indicative of the passing ability of an SCC mix. The maximum aggregate size should generally be limited to 10 - 12 mm, although larger sizes are being used.

#### STEEL FIBERS

Crimped Steel fibres of 12.5mm length and 0.45mm diameter (Aspect ratio of 27.78) are used in this study. Steel fibers are mainly in 3 shapes flat, undulated & hook, made of cold drawn steel wire, with a min tensile strength of  $1100N / mm^2$ , in size range 0.4 to 1.05mm, in lengths of 5, 12.5, 20, 25, 30, 50,60mm.

#### **CARBON FIBERS**

Carbon fibres of 12mm length and 0.2mm diameter (Aspect ratio 60) are used in this study. Carbon fibers are widely used in civil engineering applications and concrete ,it is very attractive due to its thermal conductivity, light weight and modulus of elasticity.

Table3:Properties of steel fibers& carbon fibers

<b>S</b> .	Property	Steel	Carbon
No		(crimpl	
		ed)	
1	Diameter	0.45	0.2 mm
		mm	
2	Length	12.5m	12 mm
		m	
3	Aspect	27.7	60
	ratio L/D		
4	Relative	7.80	1.90
	density(S		
	pecific		
	gravity)		
5	Tensile	500-	1800-2600 M pa
	strength	2600	
		Mpa	
6	Strain at	0.5-	0.5-1.5%
	failure	3.5%	
7	Modulus	210,000	230,000-380,000
	Of	Mpa	
	Elasticity		
8	Appearan	Bright	Bright and clean
	ce	and	wire
		clean	
		wire	

### SUPERPLASTICIZER

Poly-carboxylic ether (Master Glenium SKY 8630)type super plasticizer was used in mixes. Superplasticizeris an admixture of a new generation based on modified polycarboxylic ether. The product has been primarily developed for applications in high performance concrete where the highest durability and performance is



PEER REVIEWED OPEN ACCESS INTERNATIONAL JOURNAL

www.ijiemr.org

required. This type of superplasticizer is free of chloride & low alkali. It is compatible with all types of cements. Table4: properties of super plasticizer poly carboxylic ether (Master Glenium SKY 8630)

Colour	Light brown liquid
Relative density	1.08,0.01 at 25°C
Ph	> 6 at 25°C
Chloride ion	< 0.2%
content	

#### V. Mix proportion:

Required self compacting concrete Mix proportion was taken from past literature. After casting various trial mixes final mix was arrived as below.Control mix is designated as SCC0 i.e SCC with out any different percentages keeping carbon fiber content as constant at 1% by weight of cement. Mixes were designated as below

SCC0-self compacting concrete without any fibers.

SCC3S-self compacting concrete with 3% steel fibers by weight of cement.

SCC4S-self compacting concrete with 4% steel fibers by weight of cement.

SCC5S-self compacting concrete with 5% steel fibers by weight of cement.

SCC3S1C-selfcompactingconcrete with 3% steel fibers by weight ofcement& 1%carbon fibers by weight ofcement.SCC4S1C-selfconcrete with 4% steel fibers by weight ofcement&1%carbon fibers by weight ofcement.SCC5S1C-selfcompacting

CEMENT	FLY ASH	COARSE	FINE	WATER	SUPER
		AGGREGATE	AGGREGATE		PLASTCIZER
450	74.955	667.5	988	240.3	4.8
1	0.166	1.48	2.19	0.534	0.0106

fiber content. The steel fibers were added to control mix in different percentages by weight of cement. Crimped steel fibers content as 3% by weight of cement and size range of 0.45 mm diameter x 12.5 mm length (aspect ratio 27.7)were added. Similarly different percentages of 4%,5% were added in the scc mix. And again with carbon fibers of 0.2 mm diameter x 12 mm length(aspect ratio 60) and steel fibers of 0.45 mm diameter x 12.5 mm length(aspect ratio 27.7) were added in

concrete with 5% steel fibers by weight of cement&1% carbon fibers by weight of cement.After preparing every SCC mix, following flow tests were conducted to study the flow properties.

- 1. Slump flow test
- 2. V-funnel test
- 3. L-box test

#### **VI.RESULTS**

#### **1 FLOW PROPERTIES**

	NAME OF THE EXPERIMENT					
PERCENTAGE	FLOW 7	<b>FABLE</b>	V-FUNNEL	L-BOX		
	TIME(t500 sec)	D avg	TIME(t sec)	TIME(t sec)	H2/H1	

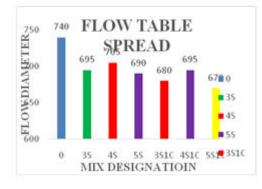


PEER REVIEWED OPEN ACCESS INTERNATIONAL JOURNAL

www.ijiemr.org

2	740	7	5.5	0.87
2.1	695	8.5	5.70	0.82
2.01	680	9	6.02	0.80
2.50	705	8.6	5.5	0.787
2.09	695	9.1	6.1	0.787
2.8	690	8.79	5.55	0.769
2.92	670	9.10	5.59	0.769
	2.1 2.01 2.50 2.09 2.8	2.1 695   2.01 680   2.50 705   2.09 695   2.8 690	2.1 695 8.5   2.01 680 9   2.50 705 8.6   2.09 695 9.1   2.8 690 8.79	2.1 695 8.5 5.70   2.01 680 9 6.02   2.50 705 8.6 5.5   2.09 695 9.1 6.1   2.8 690 8.79 5.55

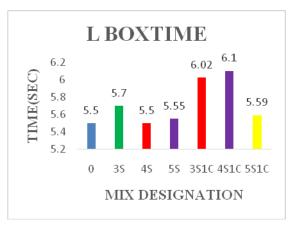
Shows variation of flow diameter at different percentages of fibres in SCC mix



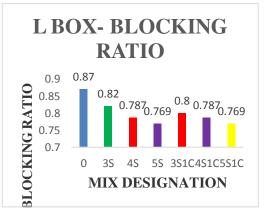
Shows variation of flow time at different %ges of fibres in SCC mix



Shows variation of passing time at different % ges of fibres in SCC mix



Shows variation of blocking ratio at different % ges of fibres in SCC mix

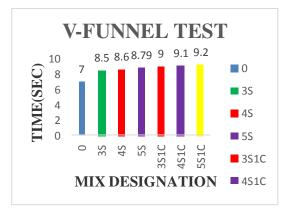




PEER REVIEWED OPEN ACCESS INTERNATIONAL JOURNAL

www.ijiemr.org

Shows variation of filling time at different %ges of fibres in SCC mix



#### **STRENGTH PROPERTIES**

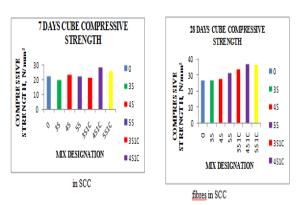
#### **TABLE 6.2 STRENGTH PROPERTIES**

	STRENGTH(N/mm^2)					
MIX Designation	7 DAYS COMPRESSIVE STRENGTH	28 DAYS COMPRESSIVE STRENGTH	28 DAYS SPLIT TENSILE STRENTH	28 DAYS FLEXURAL STRENGTH		
SCC0	22.12	26.66	2.122	3.5		
SCC3S	19.55	26.66	2.122	3.75		
SCC3S1C	21.33	33.77	2.546	3.33		
SCC4S	23.06	27.55	2.546	3.74		
SCC4S1C	28.44	36.88	2.824	3.511		
SCC5S	22.22	31.55	2.824	3.955		
SCC5S1C	25.77	36.44	3.112	3.733		



PEER REVIEWED OPEN ACCESS INTERNATIONAL JOURNAL

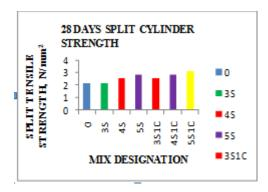
Shows variation of compressive strength(7 days) at different %ges of fibres



Shows variation of compressive

strength(28days) at different %ges of

Shows variation of flexural strength(28days) at different %ges of fibres in SCC



#### **VII.CONCLUSIONS**

Following are the conclusions from the study:

- As there is increase in fiber content in the SCC mix the flow properties are adversely affected. Beyond and at 4% addition of steel fibers SCC4S mix is failed to achieve L-box blocking ratio accepetance limits.(table 1)
- Addition of hybrid fibers at 4%(3%steel +1%carbon) in the mix SCC3S1C shows that all flow properties are achieved including blocking ratio which was failed in SCC4S mix. It shows that by use of hybrid fibres in SCC the flow properties can be improved rather

than using single type fibres in the SCC mix.

www.ijiemr.org

- 3. At higher dosages than 4% (3S+1C), blocking ratio values are not within the acceptance limit but all other flow property results are within the acceptance limits upto 6% (5S+1C) fibres content. (Fig:27)
- 4. Compressive strengths of all the fibre reinforced SCC mixes are increased compared to control mix SCC0. (Fig:29)
- 5. The Compressive strength is increased with the increase in percentage of hybrid fibres added. At the same percentage of total fibers added, the Compressive strength of HFRSCC is more than that of SFRSCC type of fibres.(Fig:30)
- 6. Splint tensile strengths of all the fiber reinforced mixes are increased compared to control mix SCC0. (Fig:31)
- 7. The splint tensile strength is increased with the increase in percentage of hybrid fibres added. At the same percentage of total fibers added, the Split tensile strength of HFRSCC is similar to the split tensile strength of SFRSCC type of fibres.(Fig:31)
- 8. Flexural strengths of all the fibre reinforced SCC mixes are increased compared to control mix SCC0.(Fig:32)
- 9. The flexural strength is increased with the increase in percentage of fibres added. At the same percentage of total fibers added, the Flexural strength of



PEER REVIEWED OPEN ACCESS INTERNATIONAL JOURNAL

www.ijiemr.org

HFRSCC is less than that of SFRSCC type of fibres.(Fig:32)

#### 8.REFERENCES

1.Nan Sua, Kung-Chung Hsub, His-Wen Chaic. "A simple mix design method for self-compacting concrete." Cement and Concrete Research 31 (2001) 1799-1807. 2.BehnamVakhshouri, ShamiNejadi."Mix design of light-weight self-compacting concrete." Case Studies in Construction Materials 4 (2016) 1–14 at ScienceDirect. 3.B. Krishna Rao. Professor V Ravindra."Steel fiber reinforced selfcompacting concrete incorporating class F fly ash." International Journal of Engineering Science and Technology Vol. 2(9), 2010, 4936-4943.

4. Dhiyaneshwaran, Ramanathan, Bhaskar, and Venatasubramani."The study of workability and durability of SCC with Viscosity Modifying Admixture and containing fly ash and Glenium B233."

5.Kishore S. Sable, Madhuri K. Rathi." Effect of Different Type of Steel Fibre and Aspect Ratio on Mechanical Properties of Self Compacted Concrete." International Journal of Engineering and Innovative Technology (IJEIT) Volume 2, Issue 1, July 2012.

6 .RafatSiddique, ParatibhaAggarwal, YogeshAggarwal."Influence of water/powder ratio on strength properties of self-compacting concrete containing coal fly ash and bottom ash." Construction and Building Materials 29 (2012) 73–81.

7. Abbas AL-Ameeri."The effect of steel fiber on some mechanical properties of self compacting concrete."American Journal of Civil Engineering 2013; 1(3): 102-110.

8.N. Nalanth, P. Vincent Venkatesan, andM. S. Ravikumar."Evaluation of the Fresh and Hardened Properties of Steel Fibre Reinforced Self-Compacting Concrete Using Recycled Aggregates as a<br/>ReplacementMaterial."HindawiPublishing Corporation Advances in Civil<br/>Engineering Volume 2014, Article ID<br/>671547.

9.Ahmed Fathi Mohamed Salih ,NasirShafiq ,MuhdFadhilNuruddin, Ali Elheber.

"Performance of Fiber Reinforced Self-CompactingConcrete Containing Different PozzolanicMaterial: State of the Art." International Journal Of Civil And Structural Engineering Research (IJCSER) Vol. 1, Issue 1, pp: (22-27), October 2013-March 2014.

10.M.G. Alberti, A. Enfedaque, J.C. Galvez." Comparison between polyolefin fibre reinforced vibrated conventional concrete and self-compacting concrete." Construction and Building Materials 85 (2015) 182–194 at ScienceDirect.

11.Haddadou N, ChaidR ,Ghernouti Y and AdjouN."The effect of hybrid steel fiber on the properties of fresh and hardened self-compacting concrete." J. Build.Mater.Struct. (2014).

12.S. KanakambaraRao, P. VenkataMallikarjunRao, S. Chandra Babu, G. Rajendra and M. SuyraTeja."Influence of slag on steel fiber reinforced self compactingconcrete."International journal of advances in civil engineering and architecture volume2, number1 2014 .

13.SyalTarun, Goel Sanjay, BhutaniManish."Workability And Strength Compressive of Steel Polypropylene Hybrid Fibre Reinforced Self-Compacting Concrete." International Science Journal for and Emerging Technologies with Latest Trends" 6(1): 7-13 (2013).



PEER REVIEWED OPEN ACCESS INTERNATIONAL JOURNAL

www.ijiemr.org

14.GandiSathiBabu,	P.Rama	Mohan	performance of
Rao."Properties of	Self Co	mpacting	compacting con
Concrete using			compression ."
poly-Propylene		s."SSRG	22.O. Gencel, C.
International Journal of			Martı'nez-Barrera
(SSRG-IJCE) – volume	3 Issue	3–March	of self-compacti
2016.			with polypropyler
15.ShaliniMohan, Prof	•	-	23.Eduardo N. B.
Steel Fibre Incorporated			Barros and Aire
Concrete." IJISET - In			reinforced self-c
of Innovative Science	-	-	experimental re
Technology, Vol. 3 Issue	-		simulation."
16.Mustafa Sahmaran,	-		24.Steffen Grünev
I. OzgurYaman." Wor	•	•	"Transporting fib
fiber reinforced self-con			self-compacting of 54 (2000) No. 2/2
Building and Environ 1672–1677.	iment 40	(2003)	54 (2009) No. 2/3
17. Farhad Aslani , S	hami Na	indi "The	
self-compacting concr			
steel and polypro		· ·	
composites partB 53(	1.		
ELSEVIER.	2013) 12	1 155 ut	
18.NusretBOZKURT		,Salih	
YAZICIOĞLU, Tahir	GONEN		
effect of single and hyb			
Reinforced self com			
produced with High	level of	fly ash	
usage." Constructional	Technolo	ogiesVol.	
5, No 2, December 2013			
19. B.Suja, Mr.v.	Jaganathai	ı. "The	
flexural behavior of hyb	rid fibre re	einforced	
self compacting conce	rete inco	rporating	
rice husk ash."			
20. B H V Pai, Su			
"Attempt to present t			
experimental investigati			
high performance stee			
self-compacting conci			
34th Conference on our			
& structures: 16 –	18 Augu	st 2009,	
Singapore.			

21. A.P. Fantilli , C. Villani , B. Chiaia and D. Zampini. "The Study on the

erformance of fiber-reinforced selfompacting concrete (FRSCC) under ompression ." 2.O. Gencel, C. Ozel, W. Brostow and G.

Martı'nez-Barrera."Mechanical properties of self-compacting concrete reinforced with polypropylene fibres" 2011.

23.Eduardo N. B. Pereira, Joaquim A. O. Barros and Aires Camões." Steel fiber reinforced self-compacting concrete – experimental research and numerical simulation."

24.Steffen Grünewald, Joost C. Walraven. "Transporting fibres as reinforcement in self-compacting concrete." HERON Vol. 54 (2009) No. 2/3