

A Peer Revieved Open Access International Journal

www.ijiemr.org

COPY RIGHT

2018IJIEMR.Personal use of this material is permitted. Permission from IJIEMR must

be obtained for all other uses, in any current or future media, including reprinting/republishing this material for advertising or promotional purposes, creating new collective works, for resale or redistribution to servers or lists, or reuse of any copyrighted component of this work in other works. No Reprint should be done to this paper, all copy right is authenticated to Paper Authors

IJIEMR Transactions, online available on 10th Oct2018. Link

:http://www.ijiemr.org/downloads.php?vol=Volume-07&issue=ISSUE-11

Title: DYNAMIC ANALYSIS OF RESIDENTIAL BUILDING IN ZONE II & IV BY USINGE-TABS

Volume 07, Issue 10, Pages: 12-18.

Paper Authors

Mr SYED FARHAN NADEEM, Mr. G N V SAI TEJA

Bharat Institute Of Engineering And Technology





USE THIS BARCODE TO ACCESS YOUR ONLINE PAPER

To Secure Your Paper As Per UGC Guidelines We Are Providing A Electronic

Bar Code



PEER REVIEWED OPEN ACCESS INTERNATIONAL JOURNAL

www.ijiemr.org

DYNAMIC ANALYSIS OF RESIDENTIAL BUILDING IN ZONE II & IV BY USINGE-TABS

¹Mr SYED FARHAN NADEEM, ²Mr. G N V SAI TEJA _{M.Tech (Ph.D)}

¹PG Scholar, Dept of Civil, Bharat Institute Of Engineering And Technology. ²Associate Professor, Bharat Institute Of Engineering And Technology.

ABSTRACT: This project deals with the design and analysis for residential building to resist earthquake forces. In our project we are design and analysis by using E-tabs. E-tabs is an auxiliary investigation and outline program. Structural means joining or assembling some intermediate beams and columns. Analysis means calculating of loads on the structure. Design means providing some sufficient material to the structure to with stand against load. The present project deals with the analysis of a commercial building of G+10 The dead load &live loads are applied and the design for beams, columns, slabs is obtained. In structural engineering, a shear wall is a structural system composed of braced panels (also known as shear panels) to counter the effects of lateral load acting on a structure. To resist the earthquake forces the wind and seismic loads should de assigned. By applying dead load, live load, wind load, seismic load to the structure it will resist against earthquake force.

Keywords: zones types, Residential building and E-tabs.

I INTRODUCTION

Building development is the designing manages the development of building, for example, private houses, business structures, open and private structures. In a basic building can be characterize as an encase space by dividers with rooftop. Safe house, nourishment and fabric are the fundamental needs of individuals. In the early old circumstances people lived in holes, over trees or under trees to shield themselves from wild animals, rain, sun, et cetera as the conditions go as individuals being started living in bungalows made of timber branches. Presently a-days the sanctuaries of those old have been produced into beautiful houses. Rich people live in complex condition houses. Structures are the essential

marker of social advance of the region. Each human needs to guarantee pleasant homes on a normal by and large one invests his two-third life energy in the houses. Presently a-days the house building is real work of the social development of the area. Day by day new methodologies are being made for the development of houses monetarily, quickly and fulfilling the necessities of the gathering specialists and engineers do the outline work, arranging, format and so forth of the structures

RESIDENTIAL BUILDING:

Single-family private structures are frequently called houses or homes. Private structures containing in excess of one



PEER REVIEWED OPEN ACCESS INTERNATIONAL JOURNAL

www.ijiemr.org

staying unit is called as duplex, loft attempting to isolate them from 'particular' houses. A townhouse is a level that the inhabitant guarantees instead of rents. Houses may moreover be worked in sets (semi-disengaged), in patios where everything with the exception of two of the houses have others either side; lofts might be worked round yards or as rectangular squares encompassed by a bit of ground of shifting sizes. Houses which were worked as a solitary abiding may later be isolated into flats or bedsitters they may likewise be changed over to another utilization.

For instance: An office or a shop. Building composes may go from cottages to multimillion-dollar skyscraper loft squares ready to house a great many individuals. Expanding settlement thickness in structures (and littler separations between structures) is typically a reaction to high ground costs coming about because of numerous individuals needing to live near work or comparative attractors. Other basic building materials are block, cement or blends of both of these with stone. Private structures have diverse names for their utilization depending on the off chance that they are regular incorporate occasion cabin (summer home) or timeshare size, for example, a bungalow or extraordinary house estimation, for example, a shack or chateau way of development, for example, a log home or trailer nearness to the ground, for example, earth shielded house, stilt house or tree house. Additionally if the occupants need exceptional care, for example, a nursing home, halfway house or jail or in aggregate lodging like sleeping enclosure residences.

Truly numerous individuals lived in mutual structures called longhouses, littler abodes called pit-houses and houses joined with outbuildings some of the time called house horse shelters. Structures are characterized to be generous, changeless structures so other staying structures, for example, houseboats, yurts and RVs are abodes yet not structures.

MULTI-STOREYBUILDING: A multi-story is a building that has different floors. Sydney is a city with numerous multi-story structures. One suburb which has been famous for poor development is Lane Cove. Numerous abroad financial specialists have been sucked in and purchased inadequately constructed structures.

II. LITERATURE SURVEY

Jag-Mohan Humar et al (2013): Assurance of seismic outline powers by comparable static load strategy. The base shear and upsetting minute modifications introduced in this paper shape the reason for the relating arrangements in the 2005 NBCC. The accompanying conclusions are drawn from the outcomes displayed in this paper: The base shear alteration factor Mv and the upsetting minute diminishment factor J are both subject to the attributes of the parallel power opposing framework. The factor Mv is biggest for a flexural divider structure and littlest for a minute opposing edge. Then again, J is littlest for a flexural divider and biggest for a minute opposing edge. The factors Mv and J additionally rely upon the principal mode period Ta. ConsequentlyMv increments with an expansion in Ta, though J diminishes with an expansion in Ta. The factors Mv and J firmly rely upon the state of the reaction range. Contrasted and the



PEER REVIEWED OPEN ACCESS INTERNATIONAL JOURNAL

www.ijiemr.org

western districts of Canada, the UHS for the eastern areas drops all the more quickly with an expansion in period. In this way the higher mode commitment is more prevalent in the east; as a result, Mv esteems are bigger and J esteems littler for the eastern district.

Papa Rao and Kiran Kumar (2013):

The creator's looks into on the alterations in the level of steel and volume of cement for the RCC encircled structure for different seismic zones of India. They have outlined the structure for gravity stack and seismic powers, which may be impact on building. As indicated by their exploration, they inferred that the variety in help responses for outside segments expanded from 11.59% to 41.71% and if there should arise an occurrence of edge sections, it is 17.72% to 63.7% from Zone II to Zone V and as on account of inside segments, it is less. In the event of solid amounts, volume of cement has been expanded for outside and edge segments from Zone III to Zone V on account of increment in help responses with the impact of sidelong powers and variety is little in inside sections. Rate varieties of steel in outer bars are 0.54% to 1.23% and in inward shafts, it is noted 0.78% to 1.4%. The base support isn't changed for seismic and non-seismic outline

III METHODOLOGY

Description

ofHighrisebuildin:

The high-rise building is generally defined as one that is taller than the maximum height of normal buildings. It thus requires mechanical vertical transportation. This includes a rather limited range of building uses, primarily residential apartments,

hotels, and office buildings, though occasionally including retail and educational facilities. A type that has appeared recently is the mixed-use building, which contains varying amounts of residential, office, hotel, or commercial space. High-rise buildings are among the largest buildings built, and their unit costs are relatively high; their commercial and office functions require a high degree of flexibility.

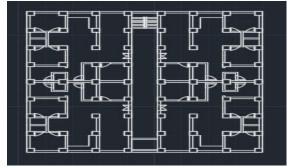


Fig 1: Dimensional Plan of the Building

Burdens are basic idea in any plan since they characterize the nature and greatness of dangers or outer powers that must oppose giving sensible execution (i.e. security and serviceability) all through the structure's helpful life. The expected burdens are impacted by a building's proposed utilize (inhabitance and capacity), arrangement (shape and size) and area (atmosphere and site conditions). At last, the sort and extent of the plan loads influence basic choices such has the material choice, development points of interest. and structural arrangement. In this manner to advance the esteem (i.e. execution versus economy) of the completed item, it is basic to apply configuration stacks reasonably. When all is said in done, the plot loads recommended in this guide are

- > Vertical loads.
- ➤ Horizontal loads.



PEER REVIEWED OPEN ACCESS INTERNATIONAL JOURNAL

www.ijiemr.org

VERTICAL LOADS:

The vertical loads consist of dead load, live load and impact load.

> DEAD LOADS:

The main vertical load that is considered is dead load. Dead loads are lasting or stationary burdens which are traded to structure for the duration of the life expectancy. Dead load is fundamentally because of self weight of auxiliary individuals, perpetual parcel dividers, settled lasting supplies and weight of various materials. It significantly comprises of the heaviness of roofs, beams and sections and so forth which are generally the lasting parts of the building.

LIVE LOADS:

The second vertical load that is considered in plan of structure is live load. Live loads are either mobile or moving burdens with no speeding up or affect. These heaps are thought to be created by the expected utilize or inhabitance of the building including weights of portable parcels or furniture and so on. Live Loads continue changing now and again. These heaps are to be reasonably expected by the architect. It is one of the significant loads in the plan. The live loads are to be considered according to IS 456-2000.

IV IMPLEMENTATION STRUCTURALMODELIG:

Initially, to analyze the structure the display units and steel design code and concrete design code are selected according to Indian standards.

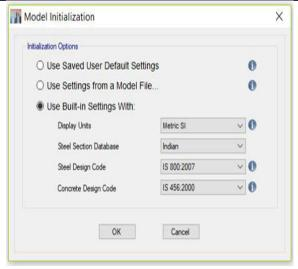


Fig.2 ModelInitialization

MODEL INITIALIZATION:

To display the design of structure, the coordinates are given in display grid data as spacing.

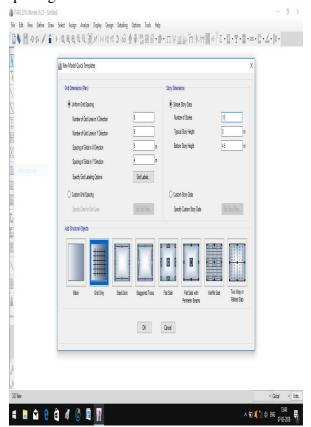


Fig.3 Grid Data



PEER REVIEWED OPEN ACCESS INTERNATIONAL JOURNAL

www.ijiemr.org

V RESULTS CALCULATION OF WIND & SEISMIC LOADS:

ASCE 7-10 Auto Wind Load Calculation: This calculation presents the automatically generated lateral wind loads for load pattern WIND X according to ASCE 7-10, as calculated by ETABS properties.

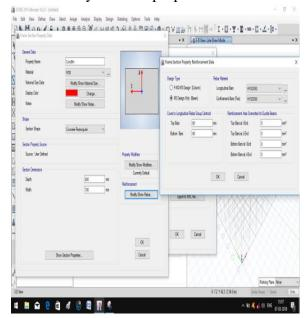


Fig.4 Beam Details

Column:

The dimensions of the column have shape and support subtle elements are specified using section properties.

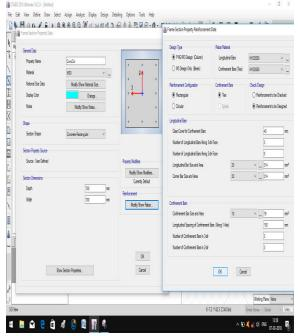


Fig 5:Column size details

Applied Story Forces:

_	_	
	Exposure Parameters:	
	Exposure From = Diaphragms	
	Exposure Category=B	
	Wind Direction = 0 degrees	
	Basic Wind Speed, V [ASCE 26.5.1]	V = 60 mph
	Windward Coefficient, Countried [ASCE 27.4.1]	$C_{p,wind} = Varies$
	Leeward Coefficient, Cplee [ASCE 27.4.1]	$C_{p,lee} = Varies$
	Wind Case = All Cases	
	Top Story = Story11	
	Bottom Story = Story3	
	Include Parapet = No	
	Factors and Coefficients:	
	Gradient Height, z _g [ASCE Table 26.9-1]	z _g = 1200
	Empirical Exponent, α [ASCE Table 26.9-1]	$\alpha = 7$
	Velocity Pressure Exposure Coefficient, K_z [ASCE	$K_z = 2.01(\frac{z}{z_0})$ for 15 t $\leq z \leq z_0$
	Table 27.3-1]	•
		$K_z = 2.01(\frac{15}{z_g})$ for z 15ft
	Topographical Factor, Kat. [ASCE 26.8.2]	$K_{zt}=1$
	Directionality Factor, Kd [ASCE 26.6]	$K_{d} = 0.85$
	Gust Effect Factor, G [ASCE 26.9]	G = 0.85



PEER REVIEWED OPEN ACCESS INTERNATIONAL JOURNAL

www.ijiemr.org

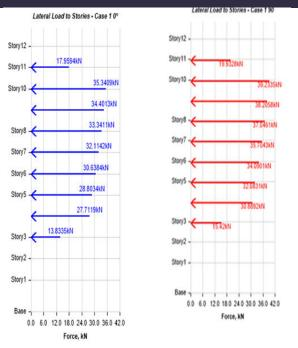


Fig 6: WindX Force applied on each

ZONE-II

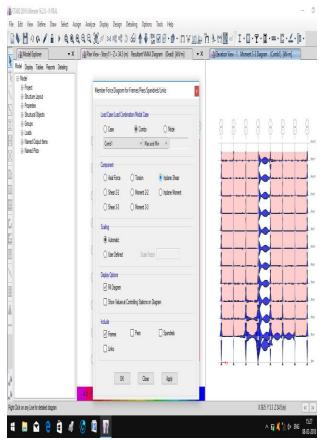


Fig. 7: Shear Force diagram in zone II

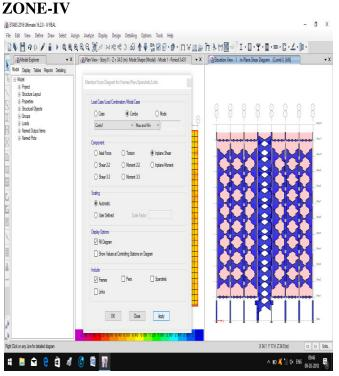


Fig 8: Shear Force Diagramzoneii

VI CONCLUSION

ISSN: 2456-5083

We have effectively finished our Project as depicted in the Abstract. As the acquired last qualities/brings about our task we at last closed the accompanying varieties in Zone II and Zone V of a G+10 RCC Building.

Base Shear of a structure in Zone V is higher than in Zone II. The dislodging estimations of structure a goes increments supposedly on increments in both Zone (II and V), however contrasted with Zone (II and V), Zone IV has more removals. As the story increments in both seismic and wind powers likewise gets increments for a similar structure in zone (II and V), however Zone V has more qualities. The Max/avg uprooting proportion gets diminishes as the story gets increments in both(x and y) headings of wind and seismic examination in Zone (II and V), however Zone V has more qualities.



PEER REVIEWED OPEN ACCESS INTERNATIONAL JOURNAL

www.ijiemr.org

VII REFERENCES

- 1. Salahuddin Shakeeb S.M, Prof Brij Bhushan S, Prof Maneeth P.D, Prof Sheik Abdulla (2015) "Relative investigation on rate variety of steel in various seismic zones of India".
- 2. IS: 1893 (section I) 2002: Criteria for seismic tremor safe plan of structures, part-I general arrangements and structures, fifth update, department of Indian measures, New Delhi.
- 3. Mr. Kiran Kumar and Mr. Father Rao g (2013): "Correlation of rate steel and solid amounts of a RCC working in various seismic zones", volume: 02.
- 4. Karunakar Perla (2014) "Tremor Resistant Design-Impact on Cost of Reinforced Concrete Buildings" International Journal of Engineering Science and Innovative Technology (IJESIT), Volume 3.
- Inchara K.P, Ashwini g (2016): An investigation on correlation of rate steel and solid amounts of a RCC unpredictable working in various seismic zones".
- IS: 456-2000: Indian standard code of training for plain and fortified cement.
- 7. IS:875 (section 1)1987 : code of training for Design loads (other than seismic tremor) For structures and structures Part 1 dead loads unit weights of building materials and Stored materials (second modification).

AUTHORS:



SYED FARHAN NADEEM, PG scholar, dept of Civil, BHARAT INSTITUTE OF ENGINEERING AND TECHNOLOGY, Hyderabad.



ISSN: 2456-5083

Mr.G N V SAI TEJA revived his B.Tech degree civil from **ACHARYA** NAGARJUNA UNIVERSITY, in 2013.He received M.Tech degree in STRUCTURAL ENGINEERING from SRM UNIVERISTY, Chennai in 2015. He is pursuing his Ph.D LOVELY **PROFESSIONAL** from UNIVERSTY, Punjab. He has 3 years of experience in teaching for UG and PG students. He guided many B.tech and M.tech projects. Now he is working as Assistant professor in the Department of Civil at **INSTITUTE BHARAT OF** ENGINEERING AND TECHNOLOGY. Hyderabad. His research interest is in tall building designs and concrete.



PEER REVIEWED OPEN ACCESS INTERNATIONAL JOURNAL

ISSN: 2456-5083

www.ijiemr.org

Volume 07,Issue 11 Oct 2018

Page 19